

ISSN:2320-3714 Volume:1 Issue:1 January 2021 Impact Factor: 5.7 Subject Engineering

UNDERSTAND THE SIGNIFICANCE OF CYROGENIC TREATMENT AND THEIR IMPACT ON MECHANICAL AND TRIBOLOGICAL PROPERTIES

Sanjay singh Research Scholar- Engineering

ABSTRACT

Cutting tools are subjected to processes including heat treatment as well as covering to be able to improve the overall performance of theirs. Cryogenic treatment, and that is likewise referred to as sub zero heat treatment, makes significant contributions to the enhancement of wear resistance, dimensional integrity, tool life, and product quality of cutting equipment. The method of application of the kind and cryogenic treatment of cutting tool both affect tool efficiency. We look into short introduction of cryogenic treatment. Cryogenic treatment is still another strategy recognized by a number of to lengthen the tool lifetime of many people cutting tools. We are going to describe the entire process and then check out the effects on the metallurgical changes in the tool steel.

Keywords: Tools, material, edge, process, treatment.

I. INTRODUCTION

The thermal treatment of metals should definitely be viewed as just about the most vital advancements of the industrial age. One of the contemporary tasks being used to treat metals (as well as various other materials) is actually cryogenic tempering. Cryogenic treatment is actually a onetime everlasting treatment procedure and it has an effect on the whole cross section of the material. Generally done at the conclusion of conventional heat treatment process but before tempering. Additionally it's not really an alternative progression but a supplement to conventional heat treatment procedure.

Cryogenic Treatment (CT) and refrigerant based cool remedies are basically an extension of regular heat treatment processes, instead, a complementary procedure to heat treatment which optimizes the material attributes. CT is a cheap one time treatment which influences the primary qualities of the component, not like solely floor treatments. CT procedure is necessary to be the same in implementation to the current conventional heat treatment procedure, to ensure that it could be put on to the supplies to boost physical qualities as a



requirement. This will call for a great deal of research work to enhance the task for different materials as well as to summarize the exact same on a platform.

Classification of Cryogenic Treatment

Cryogenic treatment has been classified into short cryogenic treatment (SCT) and heavy cryogenic treatment (DCT) based on the temperatures in which the material is actually treated:

- SCT- tool steel is actually keep in freezer at 193K for five h then subjected to RT
- DCT- material is actually brought down to 77K at 1.26 K/min, held there for twenty four h and brought back to RT at 0.63 K/min.

II. TOOL MATERIAL

Abrasion resistance, wear, impact toughness, red hardness, and hardness are the main demands for supplies to qualify. Effective wear opposition is noticed for resources with higher hardness. Nevertheless, this decreases toughness of the tool material. For thermal shock resistance, the tool material needs to have increased tensile strength, thermal conductivity and certain heat as well as lower coefficient of thermal expansion

ISSN:2320-3714 Volume:1 Issue:1 January 2021 Impact Factor: 5.7 Subject Engineering

The variations in the above mentioned tool material specifications with cutting temperature are actually of extensive value to tool life. Taking hardness as a guide to use resistance as well as hence tool life, the outcome of temperature during cutting on tool material hardness is actually of significant concern. Simple carbon steels are extremely vulnerable to temperature and quickly drop the hardness of theirs at temps that are lower. As a result, they're utilized for gradual sawing of delicate non ferrous components, which provide very low cutting temperatures. The hardness of HSS is actually impacted just somewhat until it hits 1112[°]F. The hardness of it's begins falling quickly with temperature beyond 1112^oF. Hence HSS is able to provide functionality that is excellent below F, a lot better compared to cast alloys. Cast alloys show better performance compared to HSS previously 1112°F. Figure one depicts the hardness as a result of temperature in cutting zone of various tool substances. Cemented carbides are able to retain the hardness of theirs at temperatures as high as 2192^oF. Hence, those may be worn for higher cutting velocities than HSS or perhaps cast alloys. Nevertheless, due to the reduced toughness of theirs, they've an even greater tendency to chip out as well as fracture under heavy loads and interrupted cutting conditions.



ISSN:2320-3714 Volume:1 Issue:1 January 2021 Impact Factor: 5.7 Subject Engineering

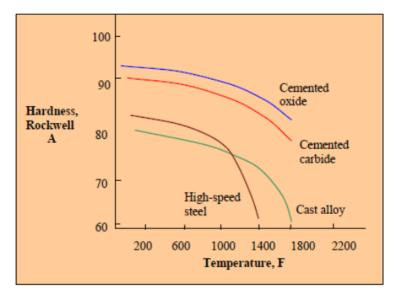


Figure 1 Effect of Cutting Zone Temperature on Hardness of Tool Materials

Sintered cemented ceramics or oxides can additionally be worn at cutting speeds of 2 or perhaps 3 times compared to those used with carbides. But owing to hardness they're very fragile consequently may just be worn in which shock & vibrations don't happen.

III. TOOL GEOMETRY

Tool geometry offered to a tool significantly impacts the daily life of its. Figure two shows the individual issue cutting tool nomenclature. For the bigger rake angle, smaller is going to be the cutting angle and larger will be shear perspective. This decreases the cutting strength and pressure and hence the heat produced throughout cutting. It means reduced cutting temperature lead to longer tool lifestyle. But raising the rake perspective decreases the mass of metallic behind the leading edge leading to bad heat transfer. This could have a tendency to boost the temperature throughout cutting operation. Furthermore, the leading edge gets mechanically vulnerable. Optimum tool life could be accomplished by keeping the rake perspective to the best possible printer. It's been found this for minor values of clearance angle, a growth in clearance angle leads to substantial decreased wear fee. But the leading edge gets weaker as the clearance angle is actually elevated. The very best compromise for clearance angle is more or less eighty for HSS equipment and fifty for carbide resources for nearly all of the efforts portion materials.



ISSN:2320-3714 Volume:1 Issue:1 January 2021 Impact Factor: 5.7 Subject Engineering

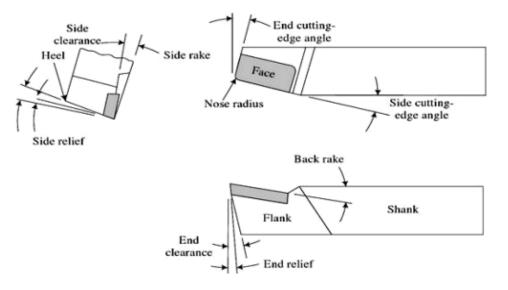


Figure 2 General Nomenclature for a Single Point Cutting Tool

IV. EFFECT	OF	CRYOGENIC
TREATMENT		ON
MECHANICAL		AND
TRIBOLOGICAL PROPERTIES		

The experiments of cryo treatment are completed on a variety of tool steels. The cryo treatment improves physical qualities for example hardness, toughness as well as tribological qualities like coefficient of friction as well as wear resistance. The changes in micro framework occurred as Austenite is totally converted into Martensite. Precipitation of good secondary carbide particles plus more homogeneous distribution of metallic particles, refined homogeneous framework of carbides occurred.

Wear behavior

The use of cutting tool causes severe inefficiencies, unexpected breakdowns & hence monetary losses. These losses may be minimized the cryogenic treatment by on cutting equipment. K.Sangeetha Raj says which cryogenic treatment on resources shows expansion in wear resistance.

The price advantages of improved wear opposition of cryo treatment of tooling include:

- Buy order of brand new cutting tool is delayed
- Reduced regrinding, reshaped as well as rework
- Less scheduled downtime to change tooling



- Labor cost lowered
- Reduced loss of production components when tooling is actually out of specification
- It provides far better electrical as well as thermal conductivity
- Helpful for coated also as uncoated tool steel

time that is Perfect is actually cut back for replacement of printer components Arslan Y. pointed that the most effective put on opposition is actually received through extended soaking ultimate tempering process and time of the punches, along with other in the investigation of his that the use resistance of the DCTT and DCT samples was enhanced by an average of twelve % as well as twenty four % respectively as in comparison to the CHT sample for AISI H13 hot work tool metal. The rich cryogenic treatment transforms retained austenite into martensite and much more consistent as well as homogeneous secondary carbide precipitation

ISSN:2320-3714 Volume:1 Issue:1 January 2021 Impact Factor: 5.7 Subject Engineering

A number of researchers have proven the differences in wear life among components chilly addressed at more or less -80°C and cryogenically addressed for -190°C by using liquid nitrogen gas. A researcher found that the wear resistance received is actually 18.54 % whenever the load is actually 49.6 N whereas the minimum expansion of wear resistance is actually 14.04 % when the load is actually 24.5 N. It is able to additionally be found that there's a deviation in expansion of wear resistance together with the variation of load. The typical rise in the wear opposition received is in approximately 22.56 %. Researcher study reveals the outcome of cryotretment on austenitic D3 tool steel in phrases of expansion for enhancement as well as hardness for the use resistance of the material. They discovered that enhancement in wear resistance more effectively by eighty % for cryotreated specimen in comparison with untreated specimen and discovered that the coefficient of friction decreases when austenitic ductile iron style D3 tool Steel for cryo treated specimen.

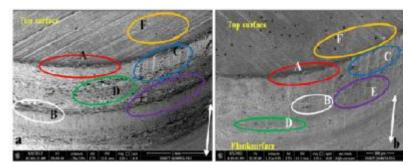


Figure 3: SEM micrograph of the (a) HT and (b) 36 CTT punches



You'll notice 6 kinds of wear behavior which happens in blows generally that are primarily fretting diffusion, adhesive, shear, abrasive, cavitation, and fatigue wear. He's briefly studied by comparing the heat treated blows as well as thirty six hr CT, along with two hr tempered punches (CTT). Figure three shows the use discovered in thirty six CTT because of the stage transformation of austenite to martensite which took place throughout cryotreatment.

Microstructure Analysis

A researcher investigated the microstructures of the AISI D3 samples with various solutions. In Figs. four (a) and four (b),the microstructure of the RAW exhibits non uniform distribution of big, elongated white-colored areas of primary chromium carbides as well as consistent

ISSN:2320-3714 Volume:1 Issue:1 January 2021 Impact Factor: 5.7 Subject Engineering

distribution of more compact, almost spherical secondary chromium carbides. The traditional heat treatment of the AISI D3 sample reveals the consistent division of secondary and primary chromium carbides and furthermore, the reduced the dimensions of the carbides. Which reveals the considerably more homogenized carbide distribution as well as the diminished carbide dimensions in the microstructure of the CHTWOT (Figs. four (c) as well as 4(d)) compared to people in the initial microstructure of the RAW (Figs. four (a) and four (b)). As shown in Figs. four (e) and four (f), the rich cryogenic treatment of the CHTWOT likely gives rise to the most homogenized carbide distribution and probably the smallest carbide dimensions in the microstructure with the AISI D3 samples used at this specific study



ISSN:2320-3714 Volume:1 Issue:1 January 2021 Impact Factor: 5.7 Subject Engineering




Figure 4: Optical and SEM images showing microstructures of ((a) and (b)) RAW, ((c) and (d)) CHTWOT and ((e) and (f)) DCTWOT




Figure 5 SEM images of (a) CHT, (b) DCT and (c) DCTT samples

It's reported that DCTT (Deep cryo treated as well as tempered) the greater wear resistance could be obtained as per the majority of the researchers there are just 2 primary reason which enhance the wear qualities as well as hardness of the material that are the stage transformation



which takes place throughout cryogenic i.e from austenite to martensite, as well as the 2nd will be the precipitation of carbides of the matrix finer the carbide particles led to less use of the tool. In figure five (a), (b) as well as (c) We are able to see the DCTT samples have the finer carbide particles as opposed to the DCT and CHT samples as the tempering following DCT additionally relives the inner stresses of the material. It's stated that the cryo soaking is additionally accountable for the carbide precipitation; the kinetics of carbide Precipitation is directly proportional to the incubation period.

V. CONCLUSION

Cryogenic treatment can't just facilitate the carbide development and boost the carbide public as well as volume fraction in the marten web site matrix, but may additionally create the carbide division a lot more homogeneous. The results of ours are actually in line with earlier scientific studies which show increases in carbide density as well as volume fraction, which might be to blame for the improvement in wear resistance. The conclusions of the review learn are actually as follows:

• Cryogenic treatment is actually a supplementary subzero heat treatment as well as an add-on-process which

ISSN:2320-3714 Volume:1 Issue:1 January 2021 Impact Factor: 5.7 Subject Engineering

impacts whole cross section of the tool material.

- Cryogenic treatment is utilized to improve the overall performance of cutting tool.
- The improvement of cutting instruments primarily depends upon appropriate assortment of heat treatment
- The sequence of total practice of cryogenic heat treatment is actually austenizing, quenching, sequence procedure, cryo soaking time, cooling as well as heating fee, and cryogenic treatment and tempering.
- For much better outcomes of cutting tools, cryogenic treatment must be taken out following quenching and before tempering.

REFERENCES: -

- Grewal, Gurdev & Dhiman, Dhiraj. (2019). Effect of deep cryogenic treatment on copper electrode for nontraditional electric discharge machining (EDM). Mechanical Sciences. 10. 413-427. 10.5194/ms-10-413-2019.
- [2] Kumar V C, Satish & Khedkar, Nitin & Jagtap, Bhushan & Singh, Tejinder.



(2017). The Effects of Cryogenic Treatment on Cutting Tools. IOP Conference Series: Materials Science and Engineering. 225. 012104. 10.1088/1757-899X/225/1/012104.

- [3] Satish Kumar et al 2017 IOP Conf. Ser.: Mater. Sci. Eng. 225 012104
- [4] Mamodia, Tushar. (2015). Cryogenic Treatment of Tool Steel. 10.13140/RG.2.1.3925.8082.
- [5] K. S. Raj, J. J. Monica, Dr. K. Nirmalkumar, Dr. M. N. A. G. Taj., International Journal of Engineering Science Invention Research & Development, 1, p.325-332 (2015).
- [6] D., Senthilkumar & I., Rajendran.
 (2014). A research review on deep cryogenic treatment of steels.
 International Journal of Materials and Structural Integrity. 8. 169-184.
 10.1504/IJMSI.2014.064784.
- [7] Candane D, Alagumurthi N, Palaniradja
 K (2013) Tribological studies on deep cryogenic treated AISI T42 high speed steel using response surface methodology. Adv Mater 2:12–22
- [8] Çiçek A, Uygur I, Kivak T, Altan Zeybek, N (2012) Machinability of AISI

ISSN:2320-3714 Volume:1 Issue:1 January 2021 Impact Factor: 5.7 Subject Engineering

316 austenitic stainless steel with cryogenically treated M35 high-speed steel twist drills. J Manuf Sci Eng Trans ASME134 (6), 061003

- [9] Kalsi, Nirmal & Sehgal, Rakesh & Sharma, Vishal. (2010). Cryogenic Treatment of Tool Materials: A Review. Materials and Manufacturing Processes
 MATER MANUF PROCESS. 25. 1077-1100.
 10.1080/10426911003720862.
- [10] Baldissera, P.; Delprete, C. Effects of deep cryogenic treatment on static mechanical properties of 18NiCrMo5 carburized steel. Materials and Design 2009, 30, 1435–144
