

ISSN: 2320-3714 Volume 4 Issue 3 December 2022 Impact Factor: 5.7 Subject Engineering

SYNTHESIS OF SULPHUR HETEROCYCLIC COMPOUNDS AND STUDY OF EXPECTED BIOLOGICAL ACTIVITIES REQUIREMENTS

Rachana Mehta Research Scholar University name University of Technology Jaipur Dr Komal Shani Guide Name University name University of Technology Jaipur

DECLARATION: I AS AN AUTHOR OF THIS PAPER/ARTICLE, HERE BY DECLARE THAT THE PAPER SUBMITTED BY ME FOR PUBLICATION IN THIS JOURNAL IS COMPLETELY MY OWN PREPARED PAPER. I HAVE CHECKED MY PAPER THROUGH MY GUIDE/SUPERVISOR/EXPERT AND IF ANY ISSUE REGARDING COPYRIGHT/PATENT/PLAGIARISM/ OTHER REAL AUTHOR ARISE, THE PUBLISHER WILL NOTBE LEGALLY RESPONSIBLE. IF ANY OF SUCH MATTERS OCCUR PUBLISHER MAY REMOVE MY CONTENT FROM THE JOURNAL

Abstract

This examination's goal is to blend different hetero cycles (three, four, five, six, seven, and eight-membered rings), every one of which contains no less than one hetero atoms (N, S, O). This five-segment project contained the amalgamation of synthetics (1-5) got from cysteine when they join with hydrazine, then, at that point, electrophilic responses to deliver subordinates of aziridine, diaziridine, diazetidine, isoindole, and diazine. The atom (6-14) was made in the subsequent segment by responding either phenylene diamine with carbon dioxide or glycine with phthalic anhydride to deliver auxiliaries of (thiazetidine, thiazepine, thiazolidine, diazirine, diazocin, benzimidazole, and isoindole). Thiazole, Thiadiazole, Thiadiazine, Thiadepine, and Thiadiazepine (heterocyclic compounds), an important class of heterocyclic and exhibits a large number of biological highlights because of its strong and significant pharmacological activity, were synthesized as a component of this work. TLC - papers followed all reactional phases. Different chemical techniques, including melting points, (1H.NMR spectra, (C.H.N)- analysis, FT.IR spectra), and some of them in 13C.NMR spectra, have all been utilized to assess the produced compounds.

Keywords: Sulphur, Heterocyclic, Compounds, Biological, Thiazetidine, Thiazepine, (C.H.N)-Analysis, FT.IR Spectra



ISSN:2320-3714 Volume 4 Issue 3 December 2022 Impact Factor: 5.7 Subject Engineering

1. INTRODUCTION

For hetero cyclic mixtures with critical natural features and manufactured synthetics used in scholastic examination, especially in drug and compound innovative work, there are two primary sources. In light of their easier union and perceived motivator for their scope of qualities, sulfur heterocyclics are of specific significance to drug activities. The synthetic design of a compound decides its natural action, and the vast majority of heterocyclic mixtures with sulfur particles have pharmacological activity and different clinical applications. The hetero cyclic mixtures are critical as a result of their broad conveyance in normally happening compounds as well as various falsely made compounds.

Various substances, including alkaloids anti-toxins, basic supplements chemicals, hemoglobin, a sizable number of varieties, and engineered drugs all have hetero cyclic ring systems. In this audit, various three-section heterocyclic that have been made, for example, aziridine, go about as against malignant growth action. Aziridine has been extensively used as primary units in normal items and in various chemically applicable atoms. Diazetidine, one of the fourmembered rings that is moreover delivered, is a urgent part in synthetic and restorative science. This study incorporated a couple five-section rings, including thiadiazole, thiazolidine, and benzimidazole. Due to their organic movement, these mixtures have numerous clinical applications, with thiadiazole being used as an anti-toxin, anticancer, antifungal, and hostile to microbial. Thiazolidinones are a fundamental underlying part in the improvement of new meds and are used as hostile to inflammatories, against HIV meds, and hostile to convulsants The counter disease, against contagious, against miniature, and antiviral properties of benzimidazol auxiliaries are similarly huge in the clinical district Thiazepine, a seven-membered ring delivered in this work, is tracked down in a wide ring of physiologically dynamic normal and engineered compounds. It is utilized in medication as a catalyst inhibitor, an anticonvulsant, an enemy of malignant growth drug, and for different purposes

1.1 Sulfur-Nitrogen Heterocyclic

Heterocycles have been one of the fundamental subjects of move in natural science for more than a long period. They have assisted with the organic and modern headway of society, as well as the perception of life cycles and tries to expand the assumption for living. Since the side get-togethers of the two most normal and critical parts of living cells, DNA and RNA, rely



ISSN:2320-3714 Volume 4 Issue 3 December 2022 Impact Factor: 5.7 Subject Engineering

upon sweet-smelling heterocycles, heterocycles expect a huge part in biochemical cycles . Numerous thirds of the 20 million or so substance intensifies found before the second's over thousand years are totally or almost fragrant, and around half are heterocyclic. A great many natural particles with applications in science, medication, optics, gadgets, material sciences, and different fields are known to contain heterocycles. Through many years of verifiable improvement of natural union, sulfur and nitrogen-containing heterocyclic atoms have joined to hold scientists' advantage. Their natural exercises and particular designs filled in as the justification for this interest, which provoked various applications in various fields of pharmacological and agrochemical exploration or, even more as of late, in the field of material sciences.

Exceptionally consistent sweet-smelling compounds with physicochemical qualities important in the development of novel materials, especially those connecting with atomic guides and magnets, can be tracked down in the gathering of sulfur-nitrogen heterocycles. Understanding these heterocycles' attributes and changes has been more well known all through ongoing many years. The making of contemporary engineered techniques, which are the subject of this extraordinary issue, was incited by the fascinating properties saw in a significant number of them. Authoritatively, natural sweet-smelling heterocycles containing nitrogen and sulfur are created from fragrant carbon cycles by subbing a heteroatom for a ring carbon molecule or a whole CH=CH bundle. In light of the openness of unshared sets of electrons and the distinction in electronegativity among heteroatoms and carbon, the presence of heteroatoms causes huge changes in the cyclic sub-atomic design. Along these lines, heterocyclic atoms containing nitrogen and sulfur have physicochemical properties and reactivity that are very surprising from those of their parent fragrant hydrocarbons. Nonetheless, despite the way that the presence of numerous nitrogen and sulfur particles in a ring is commonly connected to shakiness and trouble in combination, it is very viewed as ordinary to deliver shockingly stable heterocycles with remarkable properties utilizing just fundamental natural substrates and the genuine inorganic reagent. As per the aromaticity and antiaromaticity standards, carbon particles offer these rings exceptional sufficiency, and the nitrogen-sulfur center gives the mixtures brilliant features as per their electron-rich p-unnecessary nature. The physicochemical attributes of this social event of mixtures are significant for the advancement of novel materials, especially for natural guides.



ISSN: 2320-3714 Volume 4 Issue 3 December 2022 Impact Factor: 5.7 Subject Engineering

In spite of the amount and collection of these heterocycles, there are just a foreordained number of manufactured strategies that can be used to create them practically speaking, contingent upon whether the right sulfur or nitrogen reagent is open.

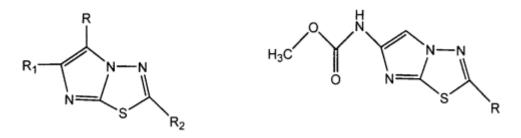
The making of novel heterocyclic structures utilizing ordinary techniques can sporadically be tireless and costly on the grounds that to the various engineered stages included. Moreover, paying little mind to being projected to be consistent, numerous heterocyclic structures are challenging to make since the important blend technique doesn't exist. This has provoked the improvement of new techniques for blending complex heterocyclic structures from fundamental natural beginning materials and synthetics that produce responsive intermediates that can be caught by specific nucleophiles couple or successive cycles. Through cautiously arranging the response groupings and reagents, heterocycles that need numerous response steps can be delivered. As indicated by the response conditions, the response of Nalkyldiisopropylamines with disulfur dichloride can deliver different unmistakable heterocyclic designs. Another pivotal engineered device that is right now growing rapidly in the formation of new heterocyclic cycles is multi-part responses. As a representation, multicomponent buildups of isocyanides are uncommonly compelling manufactured instruments for the production of fundamentally moved complex mixtures, which can then be additionally changed by post-buildup alterations. The post-buildup changes that result in the development of heterocyclic centers are among the most critical in light of the fact that they make it possible to design heterocyclic mixtures with replacement designs that are hard to get through other manufactured courses, frequently in a very clear way. Compelled peptides and peptide mimetics, which are of colossal interest in drug advancement programs, can in like manner be easily gotten to thanks to these adjustments. A lot of work is being finished in these and different districts at the present time, particularly in the fields of drug science and novel material science. The combination of new sulfur-nitrogen heterocycles has a lot of potential in view of the fascinating properties shared by a lot of people of these heterocycles, the improvement of fast engineered processes utilizing materials that are speedily open, and the extremely broad assortment of items that can be delivered utilizing contemporary strategies.

2. LITREATURE REVIEW

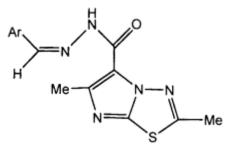


ISSN:2320-3714 Volume 4 Issue 3 December 2022 Impact Factor: 5.7 Subject Engineering

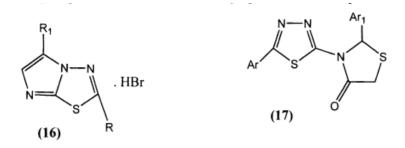
Abignente et al mixed imidazo thiadiazole assistants (12) and found the blends to show quieting, torment easing and antipyretic activities10. Marin et al pronounced carbonates got from imidazo thiadiazoles (13) to show anthelmintic activity11



Terzioglu et al (2016) mixed 2,6-dimethyl-N'- subbed phenylmethylene-imidazo thiadiazole-5-carbohydrazides (14) and found the combinations to show anticancer activity . Hegde et al point by point imidazo thiadiazole subordinates (15) to show antitubercular and antifungal activity



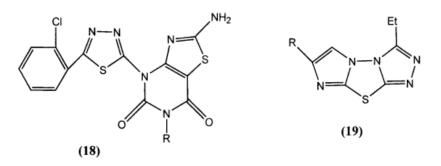
Joshi et al (2000) joined 2,5-disubstituted imidazo thiadiazolehydrobromides (16) and found the combinations to show fungicidal development against F. roseum14. Padhy et al unmistakable 1,3,4-thiadiazole subordinates (17) to show uncommon antifungal development against A. clavatus and A. fumigatus and antibacterial activity against Klebsiella species15.





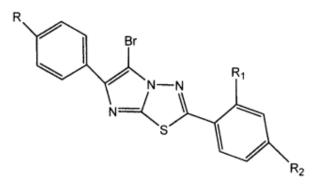
ISSN: 2320-3714 Volume 4 Issue 3 December 2022 Impact Factor: 5.7 Subject Engineering

Hazarika et al(2013) pronounced 3-[5-(2-chlorophenyl)- - thiadiazol-2-yl]-l-aryl substitutedarylthiobarbituric destructive (18) to show unimaginable antifungal activity against C. verruciformis and A. tenuis and antibacterial activity against B. subtillis, B. cereus, E. Coli and P. solanariumi6. Mohan and Kataria consolidated imidazo[1,2-d]-.s'- triazolo thiadiazoles (19) and found the blends to show antibacterial and antifungal activities17



Mohan(2012) mixed 5-bromo-2-(2,4-dichlorophenyl)- 6-(p-bromophenyl) imidazo thiadiazoles (20) and found the combinations to show antibacterial development against

E. coli and antifungal development against C. albicans18. 5-Bromo-2-(2,4-dinitrophenyl)- 6-(pbromophenyl)imidazo thiadiazoles (21) showed antibacterial development against E. coli and antifungal development against C. albicans19



3. EXPERIMENTAL AND APPARATUSES

All synthetics used were 99.98% pure, and natural investigation, FT.IR spectra on a Shimadzu 8300, KBr-plate, and HNMR spectra on a Varian 300MHZ spectrometer were completely recorded (C.H.N) readings, 13C, from - basic (examination system GmbH). NMR spectra were



delivered in Canada, liquefying focuses in open slender chambers were laid out by electro warm 9300LTD, UK, and a natural examination was finished in the bio lab of the organic division.

3.1 Synthesis of Compounds [I1, I2]:

A mix of benzyl (0.01 mol) and thiosemicarbazid (0.01 mol) within the sight of out and out ethanol with (5 ml) sulphuric corrosive and reflux for (4h), the encourage was isolated and dried with recrystallized to yield (82%) of compound [I₁], which (0.01 mol) respond with (0.01 mol) Acetyl CH3)2CO in the presence sodium nitrite at (0-5° C) and dried with recrystallized to yield (84%) of compound [I₂].

3.2 Synthesis of Compounds [I₃-I₆]:

A mix of(0.01 mol) of compound $[I_2]$ with (0.01 mol) of (thiourea, thiosemicarbazide, Thioacetamide, cysteine) were refluxed in presence of out and out ethanol for (4h), the hastens, isolated and dried to deliver (79, 80, 82 and 80)% of compound $[I_3]$, compound $[I_4]$, compound $[I_5]$ and compound $[I_6]$ respectively.

3.3 Synthesis of Compounds [I7,I8]:

A mixture(0.01 mol)of diethyl terephthalate with (0.02mol) of thiosemicarbazid within the sight of out and out ethanol with (5 ml) sulphonic corrosive and reflux for (4h), the hasten was isolated and dried with recrystallized to yield (80%) of compound [I₇], which (0.01 mol) respond with (0.02mol) of sulfo benzoic anhydride within the sight of CH3)2CO and reflux for (4h), the encourage was filtered and dried with recrystallized to yield (78%) of compound [I₈].

3.4 Synthesis of Compounds [I9, I10]:

A mixture(0.01 mol) of1,3-diphenylpropane-1,3-dione with (0.02mol) of cysteine within the sight of through and through ethanol with (5 ml) sulphonic corrosive and reflux for (4h), the hasten was filtered and dried with recrystallized to yield (82%) of compound [I₉], which (0.01 mol) responds with (0.02mol) of thiosemicarbazid within the sight of by and large ethanol with (5 ml) sulphonic corrosive and reflux for (4h), the encourage was isolated and dried with recrystallized to yield (79%) of compound [I₁₀].



ISSN:2320-3714 Volume 4 Issue 3 December 2022 Impact Factor: 5.7 Subject Engineering

3.5 Synthesis of Compounds [I11-I13]:

A mixture(0.01 mol) of diethyl terephthalate with (0.01mol) of thiosemicarbazid within the sight of out and out ethanol with (5 ml) sulphonic corrosive and reflux for (4h), the encourage was isolated and dried with recrystallized to yield (80%) of compound [I₁₁], which (0.01 mol) respond with (0.01mol) of benzaldehyde within the sight of out and out ethanol with (5 ml) Chilly and reflux for (2h), the hasten was filtered and dried with recrystallized to yield (84%) of compound [I₁₂], which (0.01 mol) respond with (0.01mol) of sulfobenzoic anhydride within the sight of benzene and reflux for (5h), the accelerate was filtered and dried with recrystallized to yield (78%) of compound [I₁₃].

3.6 Synthesis of Compounds [I14, I17]:

(0.01 mol) of p-amino acetophenone separated in (2 ml) of HCl ., then, at that point, added arrangement of sodium nitrite at (0-5)°C ., after that this mix added to fundamental arrangement of (0.01 mol) (diethyl malonate , pentane-2,4-dione) in the presence ethanol at (0-5)°C and dried with recrystallized to yield (76,82) % of compound [I₁₄],compound [I₁₇] individually.

3.7 Synthesis of Compounds [I15, I16]:

A mixture(0.01 mol) of compound $[I_{14}]$ with (0.02mol) of thiosemicarbazid inside seeing all around ethanol with (5 ml) phosphoryl trichloride (POCl3) and reflux for (4h), the hurry was disconnected and dried with recrystallized to yield (80%) of compound $[I_{15}]$, which (0.01 mol) answer with (0.02mol) of sulfo benzoic anhydridein the presence of benzene and reflux for (4h), the energize was separated and dried with recrystallized to yield (82%) of compound $[I_{16}]$.

3.8 Synthesis of Compounds [I₁₈, I₁₉]:

A mixture(0.01 mol) of compound [I₁₇] with (0.03mol) of benzaldehyde inside seeing endlessly out ethanol with (10% NaOH) and Turn (3hrs), the energize was disengaged and dried with recrystallized to yield (78%) of compound [I₁₈], which (0.01 mol) answer with (0.03mol) of thiourea the presence of endlessly out ethanol with (5 ml) sulphuric destructive and reflux for (4h), the hurry was separated and dried with recrystallized to yield (86%) of compound [I₁₉].

3.9 Biological Activity of Compounds [I1-I10]:



ISSN:2320-3714 Volume 4 Issue 3 December 2022 Impact Factor: 5.7 Subject:Engineering

A piece of the set up compounds are sought after for the natural activities $[I_1-I_{10}]$, The antibacterial activity of the coordinated heterocyclic Thiazole, Thiadiazole, Thiazine, Thiadiazine, Thiazepine and Thiadiazepin compounds were endeavoured against both Gramnegative and Gram-positive microorganisms including their three concentration in DMSO as a dissolvable., and this framework was done three-crease . The limitation zone against the advancement of the checked microorganisms for the combinations is given in table (1)

Compounds	Inhibition Zone in(mm)		
	Staphylococcus aureus (+)	E. Coil(-)	
I1	20	19	
I2	16	25	
I3	23	28	
I4	12	35	
I5	18	39	
I6	36	44	
I7	38	53	
18	15	56	
I9	23	39	
I10	29	30	

Table: 1 Gram-positive (Staphylococcus aurous) and Gram-negative (E. coli) bacteria

 inhibition effects of chemicals in (mm) units.



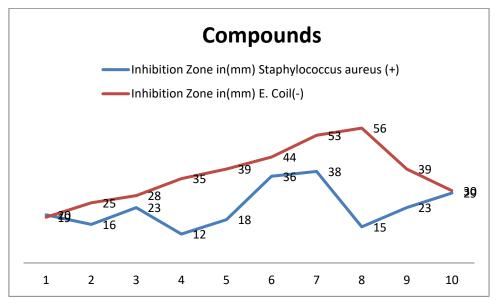


Figure: 1 Gram-positive (Staphylococcus aurous) and Gram-negative (E. coli) bacteria inhibition effects of chemicals in (mm) units.

4. RESULT AND DISCUSSION

All incorporated mixtures [I1-I19] were portrayed by [FT.IR-spectra, (C.H.N)- examination, liquefying focuses, H.NMR-spectra and some of them by 13C.NMR-spectra.

4.1 FT.IR-spectra:

The compound [I₁] showed obvious retention twists at (3290, 3254) cm-1 inferable from NH2, ingestion twists at (1620) cm-1 due to the endo cycle (C=N), assimilation twists at (1182) cm-1 in light of (S-CH), assimilation twists at (707) cm-1 on account of (CS), and ingestion twists at (3043) cm-1 due to (C-H) fragrant. The retention groups at (3423) cm-1 inferable from (NH), (1599) cm-1 in light of (C=N) endo cycle, (729) cm-1 due to (C-S), (2931) cm-1 in view of (C-H) aliphatic, and at (3423) cm-1 on account of (NH) (3095) - CO-) carbonyl of ketone in compound [I₂], assimilation band at (1701) cm-1 due to (- CO-) carbonyl of ketone, assimilation band at (1647) cm-1 as a result of (C=N) exo. The compound [I₃] displays retention twists at (3354, 3292) cm-1 in view of (NH2), ingestion groups at (1600, 1635) cm-1 as a result of (C=N) endo cycle Thiazine, and Thiadizine, individually, assimilation groups at (1446) cm-1 due to (- N=N-) azo, assimilation groups at (828) cm-1 due to (C-S), assimilation groups at (2922) cm-1 in light of Thiadiazine and Thiadiazepine, which cause



ISSN:2320-3714 Volume 4 Issue 3 December 2022 Impact Factor: 5.7 Subject Engineering

assimilation twists at (3340 and 3281) cm-1 due to (NH2) and a band at (1616 and 1630 cm-1 due to (C=N) endo cycle, individually Compound [I4] displays assimilation groups at (1478) cm-1 due to (- N=N-) azo, (821) cm-1 due to (C-S), (2960 cm-1 due to (CH) aliphatic, and (3022 cm-1 due to (C-H) fragrant.

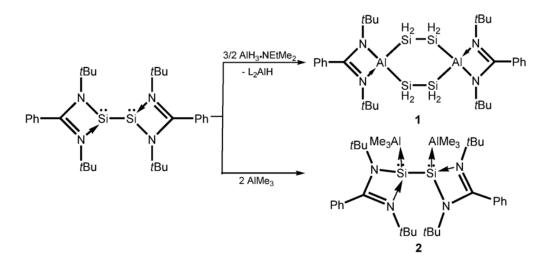


Figure: 1 Preparation of compounds (I1 - I6)

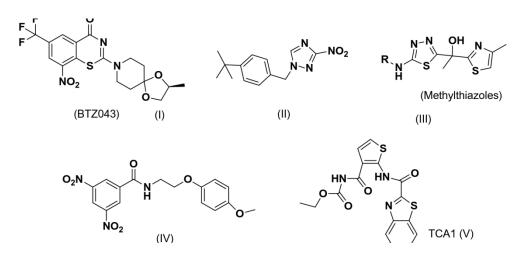


Figure: 2 Preparation of compounds [I₇ -I₁₀]

Comp.	NH2	(C=N) endo cycle	(-N=N-)	C-S	(C-H)
			azo		arom



ISSN:2320-3714 Volume 4 Issue 3 December 2022 Impact Factor: 5.7 Subject:Engineering

I1	2,589	1839	1489	912	4123
I2	2,789	1796	1456	999	4156
I3	2,123	Thiazine:1600	1423	945	4136
I4	2,445	Thiadizine:1635	4155	936	4189
15	2,896	Thiadizine:1616 1478		986	4122
I6	2,777	thiadizepine:1630	1496	957	4189
I7	2,123	Thiadizine:1630	1499	936	4896
18	2,899	Thiazine:1604	1436	902	4120
19	2,444	1896 1422 93		930	4133
I10	2,583	2036 1493 986		4196	

Table: 2 (cm-1) FT.IR data for the substances $[I_1-I_{10}]$.

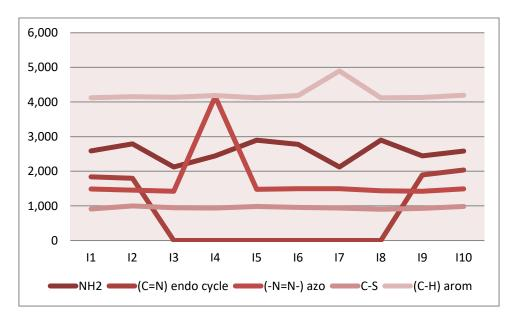


Figure: 3 (cm-1) FT.IR data for the substances [I₁-I₁₀].

4.2 (C.H.N)- Analysis: (C.H.N)- Examination, from contrasted the determined and found data of these mixtures, the results were equivalent, the data of investigation, MF, names and liquefying focuses are in table (3)



ISSN:2320-3714 Volume 4 Issue 3 December 2022 Impact Factor: 5.7 Subject Engineering

Comp	M.F	MP.C	Found			
			%C	%H	%N	%S
I ₁	C ₁₅ H ₁₃ N3S	189	41.36	2.63	12.36	15.36
I ₂	$C_{20}H_{18}N_4O_2S$	185	44.59	2.56	11.33	21.36
I ₃	$C_{21}H_{20}N_6S_2$	188	51.36	3.25	13.96	18.96
I ₄	$C_{21}H_{19}N_7S_2$	183	52.96	3.96	14.33	17.55
I ₅	$C_{22}H_{21}N_5S_2$	186	61.23	3.88	15.31	15.96
I ₆	$C_{23}H_{21}N_5O_2S_2$	187	68.91	4.26	16.32	18.23
I ₇	$C_{10}H_8N_6S_2$	187	71.20	4.36	14.22	18.55
I ₈	$C_{24}H_{12}N_6O_6S$	185	77.36	4.99	11.33	19.23
I9	$C_{14}H_{12}N_2O_4S_2$	182	79.23	5.23	12.96	20.36
I ₁₀	$C_{16}H_{14}N_8S_4$	181	81.3	5.77	11.36	18.33

Table: 3 Analysis of chemicals' physical properties (C.H.N.) [I₁-I₁₀]

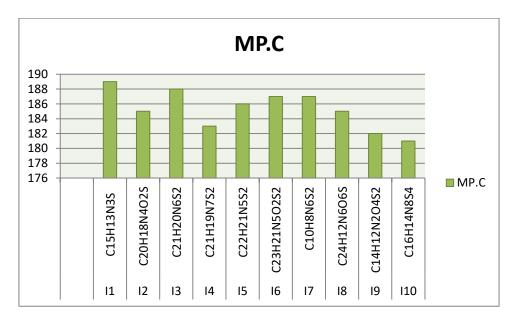


Figure: 4 Analysis of chemicals' physical properties (C.H.N.) [I₁-I₁₀]

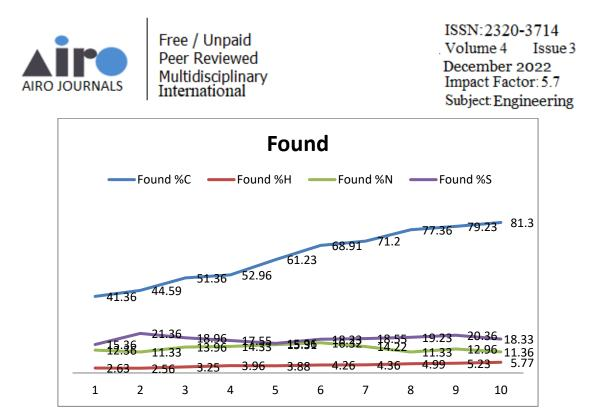


Figure: 5 Analysis of chemicals' physical properties (C.H.N.) [I₁-I₁₀]

5. CONCLUSION

The compound [I₁] showed obvious ingestion twists at (3290, 3254) cm-1 inferable from NH2, assimilation twists at (1620) cm-1 due to the endo cycle (C=N), retention twists at (1182) cm-1 in light of (S-CH), assimilation twists at (707) cm-1 in view of (CS), and retention twists at (3043) cm-1 on account of (C-H) fragrant. The assimilation groups at (3423) cm-1 inferable from (NH), (1599) cm-1 in light of (C=N) endo cycle, (729) cm-1 due to (C-S), (2931) cm-1 as a result of (C-H) aliphatic, and at (3423) cm-1 due to (NH) (3095) - CO-) carbonyl of ketone in compound [I2], retention band at (1701) cm-1 due to (-CO-) carbonyl of ketone, assimilation band at (1647) cm-1 due to (C=N) exo. The compound [I3] displays retention twists at (3354, 3292) cm-1 in view of (NH2), retention groups at (1600, 1635) cm-1 due to (C=N) endo cycle Thiazine, and Thiadizine, separately, ingestion groups at (1446) cm-1 due to (- N=N-) azo, retention groups at (828) cm-1 in light of (C-S), ingestion groups at (3340 and 3281) cm-1 as a result of (NH2) and a band at (1616 and 1630 cm-1 due to (C=N) endo cycle, individually Compound [I4] shows assimilation groups at (1478) cm-1 due to (C-H) fragrant.



6. REFERENCES

- 1. Abdou. I, Saleh. A. and Zohdi. h., Molecules., 9, 109, 2004.
- 2. Abeer. N, Mohammed. S and Reda . M., Int. J. Org. Chem., 4, 154-167, 2014.
- 3. Aly. A and Elsayed . R., Chem . Pap., 60, 1, 56-60, 2006.
- 4. Bassam. A., Int. J. Sci. Engine. Res., 6, 1, 37-45, 2015.
- 5. Bijo. M, Jerad .A, Githa . E, Shayam . S and Shayam . S ., Int. J . Chemtech. Res ., 3, 1, 364-368, 2011.
- 6. Chandrakantha . B , Arun . M , Prakash. S , Hoong. K and Gurumurthy . H., Europ. J . Med . Chem . , 71, 316-323, 2014 ., Cited By IVSL of Iraq.
- 7. Chinnagiri . T, Jathi .K , Tantry .N , Sanehalli. K, and Angadi . R., Org. Chem. Int. , 1-7, 2013.
- 8. Dangi . R and Chundawat. N., World. J . Pharm. Res., 4, 2, 1292-1298, 2015.
- 9. Divya . K, Mathala . S , Chitra . U , Yadla . R , Allu. S and Narayana . T ., Int. J Pharm. Chem. Res., 2, 2, 20-27, 2013.
- 10. Jumat. S, Nadia . S , Emad . Y , Ayad . H and Hiba . I ., Aust .J . Basic . App. Sci, 4, 7, 2016-2021, 2010.
- 11. Kamaalker. K, Sayaji. R and Biyyala. S., Int. J. Inn. Res. Sci., 4, 1, 2015.
- 12. Mohamed. H, Mother. F, Noor. H and Sulfa. M., J. Nat. Sci. Res., 5,4, 106-117, 2015.
- 13. Preeti Arora, Rakesh.Narang, Sonam Bhatia, Surendra Kumar Nayak, Sachin Kumar Singh, Balasubramanian.N., J. Appl. Pharm. Sci., 5 (02),028-042, 2015.
- 14. Rajarshi . N, Nimavat . K, Vyas . K and Piyush. V., J. Chem. Pharm. Res., 3, 6, 409-415, 2011.
- 15. Rajarshi. N, nimavat. K, vyas. K and piyush.p., J. Chem. Pharm. Res., 3, 6, 409-415, 2011
- 16. Redha. I, Mazin . J and Athraa . H., Int. J . Sci. Tech ., 3, 9, 521-533, 2014.
- 17. Rehab. A and Eiman. S, J.Alnahrain. Uni., 17, 2, 73-84, 2014.
- 18. Santhi. N, Emayavarmban. M, Gopi. C and Ragruraman. A., Int. J. Adv. Chem., 2, 2, 53-58, 2014.
- 19. Tanveer. A and Arrind . K., Int. J. Chem. Res., 11, 1, 539-545, 2013.
- 20. Won . Ch , Seok . Doo . I , Seung. H , Kun. H, Kyung. I , Eun .S, Hwang. J and Sung. E ., J . Chemistry., 1-6, 2015.