

Impact Factor: 11.7 Subject Commerce

An efficient framework for analyzing performance optimization in big data

Jay Prakash Kumar

Research Scholar Department of Computer Science, SGVU, Jaipur, India

Dr. Om Prakash Sharma

Professor Principal, School of Engg. & Tech. SGVU, Jaipur, India

DECLARATION: I ASAN AUTHOR OF THIS PAPER / ARTICLE, HEREBY DECLARE THAT THE PAPER SUBMITTED BY ME FOR PUBLICATION IN THE JOURNALISCOMPLETELYMY OWNGENUINEPAPER.IF ANY ISSUE REGARDINGCOPYRIGHT/PATENT/OTHER REAL AUTHOR ARISES, THE PUBLISHER WILL NOT BE LEGALLY RESPONSIBLE. IF ANY OF SUCH MATTERS OCCUR PUBLISHER MAY REMOVE MY CONTENT FROM THE JOURNAL WEBSITE. FOR THE REASON OF CONTENT AMENDMENT/OR ANY TECHNICAL ISSUE WITH NO VISIBILITYON WEBSITE/UPDATES,IHAVE RESUBMITTED THIS PAPER FOR THE PUBLICATION. FOR ANYPUBLICATIONMATTERS OR ANY INFORMATION INTENTIONALLY HIDDEN BY ME OR OTHERWISE, I SHALL BE LEGALLY RESPONSIBLE. (COMPLETEDECLARATION OF THE AUTHOR ATTHE LAST PAGE OF THIS PAPER/ARTICLE

Abstract

Big data analytics (BDA) in a cycle viewpoint has significant advantages towards an improved result, in this manner fulfilled clients and proof based rehearses. The point of BDA is to inspect and examine crude data and to infer and extricate significant experiences from it. BDA includes data and instruments for handling and breaking down, furthermore, the cycle which data is dealt with and made due. BDA process is the start t finish process which comprises of stages named as data securing, data planning (reconciliation and pre-processing), data investigation, perceptions and understanding. The exhibition of big data analytics isn't simply reliant upon having quality data input, yet in addition on execution of the cycle which the data goes through from obtaining to perception and understanding. As the world is getting digitized the speed in which how much information is over owing from different sources in different arrangement, it isn't attainable for the customary system to process and assessment this kind of large information for which enormous information instrument like Haddon is used which is an open source programming.

Keywords:	big data,	optimization,	data planning,	BDA process,	



Impact Factor: 11.7 Subject Commerce

1. Introduction

Much has been said about the commitments and expected advantages of big data. Be that as it may, numerous challenges are as yet encompassing big data, for example, data challenges (connecting with the characterizing qualities like volume, assortment, and speed and so forth), the executives challenges (like security issues, security issues, administration and moral contemplations) and interaction challenges (concerning with how to catch, incorporate, change, and break down data, and convey the outcomes)

As data goes through BDA process, there are a few issues experienced. Absence of data provenance is one of them. Having data about data upon its starting points and conveying this data during the cycle is extremely valuable. The explanation is that handling blunders, inconsistencies also, missing data can be followed back and fixed in like manner. These issues, if not tended to, can make the ensuing analytics stages pointless, and can confine the speed to catch what's more, store data, and the capacity to separate significant data out of it. Heterogeneity, absence of structure, mistake dealing with, protection, idealness, provenance, and perception likewise the issues that can exist through the BDA cycle from data procurement to translation.

Information is one of the most critical and pivotal piece of different practices nowadays. Appropriately tremendous proportion of information is delivered in each and every second. A quick improvement of information in current time in different regions fundamental an insightful information examination contraption that would be important to fulfill the essential to examination an enormous measure of information.

Big Data

The information which are past the additional room of the server and past to the dealing with power is called Big Data. It isn't reasonable by standard RDBMS on the other hand customary genuine instruments. Huge information Increases as far as possible as well as the dealing with power. Market assumption and checking ought to be conceivable no sweat using enormous information. Enormous Data will affect the world completely. Figure 1 shows the couple of traits of Big Data, known as the 9V's of Big Data.



Impact Factor: 11.7 Subject Commerce

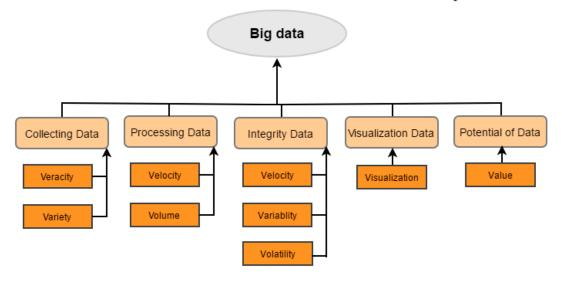


Figure: 1 With 9v Characteristics, Big Data

2. Review of Literature

An important concept that is applied to data that doesn't fit into the typical database structure is known as "Big Data." In order to achieve the ultimate goal of extracting value from data that was previously thought to be dead, Big Data includes a variety of key innovations such as Hadoop, HDFS, MapReduce, MongoDB, Cassandra, PIG, HIVE, and HBASE. Transparency Market Research has released a new report estimating that by 2018, the value of big data will have grown from \$6.3 billion in 2012 to \$48.3 billion, which is nearly a 700 percent increase. Analyze the market (May, 2015). B According to Forrester Research, only 5% of an organization's available data is actually used. That's because managing the rest would be prohibitively expensive. Various sources of Big Data are used. Unstructured data sources include not only traditional social media data, but also a wide range of new data sources that are constantly being developed. There is an exponential rise in the amount of machine-inferred data, which contains a wide range of relevant substances. However, the significant bits of knowledge are frequently overburdened with numerous potential implications in another model, human-gotten data from virtual entertainment.

Big Data Analytics reflect the difficulties of dealing with data that is too large, too unstructured, and too fast to be handled by traditional methods. Associations now regularly produce data of phenomenal degree and complexity, from organisations and examination foundations to states. An increasing number of organisations around the world are relying on data-gathering and



ISSN: 2320-3714 Volume 2 Issue2 May 2023 Impact Factor: 11.7

Subject Commerce

profiting from massive amounts of data in order to grow and succeed. Attempting to quickly and effectively extract the most important bits of information from these data sources is a challenge. As a result, analytics have become indispensable to fully grasp the value of Big Data in order to improve business operations and grow their share of the overall industry. There have been a lot of advancements in the tools available to deal with the volume, speed, and variety of big data recently. Open source software makes up a large portion of these new innovations' code and keeps them from being prohibitively expensive. Open source programming and product equipment are combined in Hadoop, the most popular framework. When data floods approach, it puts them on small plates and provides tools for examining the data. It's true that many IT departments are unfamiliar with these new innovations, which necessitate an effort to incorporate all relevant internal and external sources of data. Despite the fact that there isn't enough attention paid to innovation, big data procedures generally include it. Large amounts of unstructured data can be effectively analysed using this paper's analysis of the most widely used open source big data innovations, which work together as a framework for big data analytics.

Big Data is a data analysis technique that is fueled by recent advancements in technology that enable high-speed data capture, storage, and analysis. Messages, cell phone results, and sensorcreated data are all examples of data sources that go beyond the conventional corporate database to include data that is not restricted to organised database records but rather is unstructured data that lacks standard organisation. It is a well-known fact that the human body is not a one-size-fits-all machine, and this is especially true when it comes to the body's ability to adapt to new situations (2011, June) It's difficult to come up with a standard definition for "Big Data" and "Analytics," because these terms are still relatively new and evolving. As a result of the Gartner report from 2001, one of the most commonly used definitions of Big Data has emerged. Those three Vs — volume, velocity, and variety — sum up Gartner's definition of Big Data. When it comes to data and the findings of data investigations, trust and vulnerability are critical considerations that Gartner took into account when expanding its definition in 2012. According to IDC, the fourth V is value, which means that Big Data applications need to deliver incremental value to organisations. Large amounts of unstructured data from a variety of sources such as call records, a wide range of financial transactions, online customer-generated content such as blogs and tweets, online inquiries or photographs can be



Impact Factor: 11.7 Subject Commerce

transformed into useful business information using computational procedures that reveal patterns and examples across datasets as part of the Big Data Analytics process.

3. Research Methodology

It is shown in Table 1 that this paper aims to improve big data devices by using techniques such as Flex designation scheduler, Recursive Chunk Division (RCD) for Optimal Pipelining, and Optimal Parallelism-Concurrency-Pipelining (PCP). It also describes the merging of a few small documents and the perfecting of structurally related small recs that have been described in this paper.

Here is a breakdown of the study paper's procedures and calculations, as well as the application in which they were used, to achieve the level headedness.

3.1 Sample Size: 100

3.2 Tools: SPSS

3.3 Test: ANOVA

4. Data Analysis

According to the study on Big Data Application-Level Optimization Transfers over Pipelining, Parallelism, and Concurrency, a process capability upgrade has been completed in order to speed up the execution of the application. Pipelining, parallelism, and simultaneousness are all crucial tools for logical cloud applications that need to get around data transmission bottlenecks. Incomparable transmission rates can be achieved by streamlining these boundaries. The study proposes that using these rules and depictions, it is possible to achieve the highest possible throughput on inter- and intra-cloud moves.\

Transformative improvement: The accompanying exploration on Transformative advancement accentuation on process capacity improvement. The proposed model presents variety by utilizing informed hereditary administrators. The exploration too acquaints a calculation with manage the high dimensionality issue. The POPULATION_EA calculations present in this concentrate primarily plan to make due high level layered issue field. The POPULATION_EA

Impact Factor: 11.7 Subject Commerce

model is skilled in dealing with high layered enhancement issues including complex multi model arrangement space.

Variable	Frequency
process capability enhancement	0.2
memory management enhancement	0.5
map reduction	0.6
data node enhancement	0.8
name node enhancement	0.9

Table: 1 Survey Results on Various Big Data Enhancement Techniques

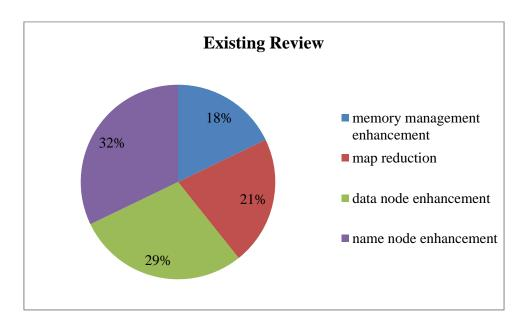


Figure: 2 Survey Results on Various Big Data Enhancement Techniques

Variable	Frequency	Percentage
Volume	30	30



Free / Unpaid Peer Reviewed Multidisciplinary International ISSN: 2320-3714 Volume 2 Issue 2 May 2023

Impact Factor: 11.7 Subject Commerce

Variety	30	30
Variability	10	10
Value	20	20
Visualization	10	10

Table: 2 5 V of Big Data

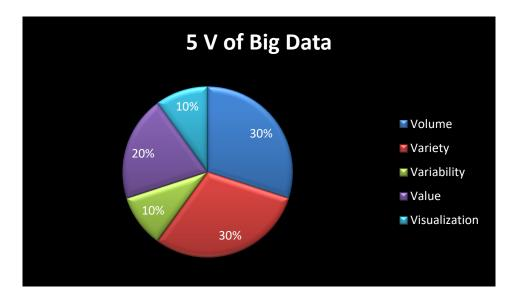


Figure: 3 5 V of Big Data

4. Benefits of Big Data and Analytics

Organizations, big or little, across ventures can profit from utilizing big data actually. The advantages of big data and analytics incorporate better independent direction, bigger developments, and item cost enhancement, among others. We should take a gander at the top advantages intently:

• Client Acquisition and Retention

The computerized impressions of clients uncover a great deal about their inclinations, needs, buy conduct, and so forth. Organizations utilize big data to notice shopper examples and afterward tailor their items and administrations as per explicit client needs. This goes quite far to guarantee consumer loyalty, faithfulness, and at last an extensive lift in deals.



ISSN: 2320-3714 Volume 2 Issue2 May 2023 Impact Factor: 11.7

Subject Commerce

Amazon has used this big data benefit by offering a definitive customized shopping experience, wherein ideas spring up in view of past buys as well as items that different clients have purchased, perusing designs, and different elements.

• Cantered and Targeted Promotions

Big data permits organizations to convey redid items to their designated market — no additional spending fortunes on special missions that don't convey. With big data, endeavours can investigate client patterns by observing internet shopping and retail location exchanges. These experiences are then used to plan cantered and designated crusades that assist brands with live increasing to client assumptions and construct brand unwaveringness.

• Potential Risks Identification

Organizations capability in high-risk conditions, so they require powerful gamble the executives answers for address issues. Big data assumes a basic part in creating compelling gamble the executive's cycles and techniques.

Big data analytics and devices expeditiously diminish takes a chance by improving complex choices for unforeseen occasions and likely dangers.

Improve

The experiences you gain utilizing big data analytics are the way to advancement. Big data permits you to refresh existing items/administrations while improving new ones. The enormous volume of data gathered assists organizations with distinguishing what accommodates their client base. Data on others' thought process of your items/administrations can help in item advancement.

The experiences can likewise be utilized to wind business methodologies, further develop promoting procedures, and upgrade client care, worker efficiency.

In the present cutthroat market space, it is essential for organizations to execute processes that assist with following client audits, the progress of items, and screen contenders. Big data analytics works with continuous following of the market and keeps you in front of contenders.



Impact Factor: 11.7 Subject Commerce

• Complex Supplier Networks

Organizations that utilization big data offer provider organizations or B2B people group with higher accuracy and experiences. Providers can apply big data analytics to avoid limitations they generally face. Big data permits providers to utilize more significant levels of context oriented knowledge that is critical for progress.

5. Conclusion

The present innovation scene is evolving quickly. Associations of every kind imaginable are being compelled to be data driven and to accomplish more with less. The impact of the 3V's of big data, which are currently 5V's, cannot be ignored, despite the fact that big data advancements are still in an early stage. Associations should seize this window of opportunity to begin planning for their Hadoop-based data lake. In order to take their big data methodologies to a new level and transform their organisations, associations must have the right foundations, ability, and vision. With the help of big data, they can find answers to pressing business issues by uncovering new examples and patterns, as well as additional information. Big data analytics (BDA), big data foundation, and change and effect are just a few of the many facets of big data research. As a result of this, BDA encompasses everything from data to instruments to methods for data handling and analytics, as well as the cycle that connects them all.

6. References

- 1. Bandaru, S., Ng, A. H., and Deb, K. Data mining methods for knowledge discovery in multi-objective optimization: Part a-survey. Expert Systems with Applications 70 (2017), 139-159.
- 2. Bhattacharya, M., Islam, R., and Abawajy, J. Evolutionary optimization: a big data perspective. Journal of network and computer applications 59 (2016), 416-426.
- 3. Dong, B., Zheng, Q., Tian, F., Chao, K.-M., Ma, R., and Anane, R. An optimized approach for storing and accessing small files on cloud storage. Journal of Network and Computer Applications 35, 6 (2012), 1847-1862.
- 4. EMC Corporation. Big Data, Big Transformations [White paper]. Retrieved from http://www.emc.com/collateral/white-papers/idg-bigdata-umbrella-wp.pdf



Free / Unpaid Peer Reviewed Multidisciplinary International ISSN: 2320-3714 Volume 2 Issue2 May 2023 Impact Factor: 11.7 Subject Commerce

5. EMC Solutions Group. (2012, July). Big Data-as-a-Service [White paper]. Retrieved from https://www.emc.com/collateral/software/white-papers/h10839-big-data-as-a-service-perspt.pdf

- 6. Enterprise Hadoop: The Ecosystem of Projects. Retrieved from http://hortonworks.com/hadoop/
- 7. George, L. (2014, September). Getting Started with Big Data Architecture. Retrieved April 5, 2015, from http://blog.cloudera.com/blog/2014/09/getting-started-with-big-data-architecture/
- 8. Gu, R., Yang, X., Yan, J., Sun, Y., Wang, B., Yuan, C., and Huang, Y. Shadoop: Improving mapreduce performance by optimizing job execution mechanism in hadoop clusters. Journal of parallel and distributed computing 74, 3 (2014), 2166-2179.
- 9. Hua, X., Wu, H., Li, Z., and Ren, S. Enhancing throughput of the hadoop distributed file system for interaction-intensive tasks. Journal of Parallel and Distributed Computing 74, 8 (2014), 2770-2779.
- 10. IBM Corporation. IBM Big Data Platform. Retrieved from http://www01.ibm.com/software/in/data/bigdata/enterprise.html
- 11. Intel Corporation. Big Data Analytics Extract, Transform, and Load Big data with Apache Hadoop [White paper]. Retrieved April 3, 2015 from https://software.intel.com/sites/default/files/article/402274/etl-big-datawith-hadoop.pdf
- 12. McClary, D. (2013, June). Acquiring Big Data Using Apache Flume. Retrieved March 3, 2015 from http://www.drdobbs.com/database/acquiring-big-data-using-apache-flume/240155029
- 13. Millard, S. (2013). Big Data Brewing Value in Human Capital Management Ventana Research. Retrieved April 2, 2015 from http://stephanmillard.ventanaresearch.com/2013/08/28/big-data-brewing-value-in-humancapital-management
- 14. Mosavi, A. and Vaezipour, A. (2013). Developing Effective Tools for Predictive Analytics and Informed Decisions. Technical Report. University of Tallinn.
- 15. Oracle Corporation. (2013, March). Big Data Analytics Advanced Analytics in Oracle Database [White paper]. Retrieved March 5, 2015 from



ISSN: 2320-3714 Volume 2 Issue2 May 2023 Impact Factor: 11.7 Subject Commerce

http://www.oracle.com/technetwork/database/options/advancedanalytics/advancedanalytics-wp-12c-1896138.pdf?ssSourceSiteId=ocomen

Author's Declaration

I as an author of the above research paper/article, here by, declare that the content of this paper is prepared by mean if any person having copyright issue or patent or anything other wise related to the content, I shall always be legally responsible for any issue. For the reason of invisibility of my research paper on the website/amendments/updates, I have resubmitted my paper for publication on the same date. If any data or information given by me is not correct I shall always be legally responsible. With my whole responsibility legally and formally I have intimated the publisher (Publisher) that my paper has been checked by my guide (if any) or expert to make it sure that paper is technically right and there is no unaccepted plagiarism and the entire content is genuinely mine. If any issue arise related to Plagiarism / Guide Name / Educational Qualification / Designation/Address of my university/college/institution/ Structure or Formatting/ Resubmission / Submission /Copyright / Patent/Submission for any higher degree or Job/ Primary Data/ Secondary Data Issues, I will be solely/entirely responsible for any legal issues. I informed that the most of the data from the website is invisible or shuffled or vanished from the data base due to some technical fault or hacking and therefore the process of resubmission is there for the scholars/students who finds trouble in getting their paper on the website. At the time of resubmission of my paper I take all the legal and formal responsibilities, If I hide or do not submit the copy of my original documents (Aadhar/Driving License/Any Identity Proof and Address Proof and Photo) in spite of demand from the publisher then my paper maybe rejected or removed I website anytime and may not be consider for verification. I accept the fact that as the content of this paper and the resubmission legal responsibilities and reasons are only mine then the Publisher (Airo International Journal/Airo National Research Journal) is never responsible. I also declare that if publisher finds any complication or error or anything hidden or implemented otherwise, my paper may be removed from the website the watermark of remark/actuality may be mentioned on my paper. Even if anything is found illegal publisher may also take legal action against me

Jay Prakash Kumar Dr. Om Prakash Sharma
