

ISSN: 2320-3714 Volume1 Issue 3 March 2022 Impact Factor: 10.2 Subject Engineering

DEVELOPING A COMPUTER-AIDED DIAGNOSIS SYSTEM FOR AUTISM SPECTRUM DISORDER (ASD) SCREENING: LEVERAGING MACHINE LEARNING TECHNIQUES

Viplav Soliv Research Scholar University of Technology, Jaipur

DECLARATION: I ASAN AUTHOR OF THIS PAPER / ARTICLE, HEREBY DECLARE THAT THE PAPER SUBMITTED BY ME FOR PUBLICATION IN THE JOURNAL IS COMPLETELY MY OWN GENUINE PAPER. IF ANYISSUE REGARDING COPYRIGHT/PATENT/ OTHER REAL AUTHOR ARISES, THE PUBLISHER WILL NOT BE LEGALLY RESPONSIBLE. IF ANY OF SUCH MATTERS OCCUR PUBLISHER MAY REMOVE MY CONTENT FROM THE JOURNAL WEBSITE. FOR THE REASON OF CONTENT AMENDMENT/ OR ANY TECHNICAL ISSUE WITH NO VISIBILITY ON WEBSITE/UPDATES, I HAVE RESUBMITTED THIS PAPER FOR THE PUBLICATION. FOR ANYPUBLICATION MATTERS OR ANY INFORMATION INTENTIONALLY HIDDEN BY ME OR OTHERWISE, I SHALL BE LEGALLY RESPONSIBLE. (COMPLETE DECLARATION OF THE AUTHOR ATTHE LAST PAGE OF THIS PAPER/ARTICL

Abstract

The social and relational abilities of an individual with autism spectrum disorder (ASD) are impeded until the end of their lives. Albeit a diagnosis of autism might be made out of the blue, it is in many cases concurred that the condition is best described as a "social illness" in the initial two years of an individual's presence. As per ASD hypothesis, the disorder shows itself in early earliest stages and endures all through later life. In this paper, we endeavor to explore the practicality of utilizing Nave Bayes, Backing Vector Machine, Strategic Relapse, KNN, Brain Organization, and Convolutional Brain Organization for foreseeing and dissecting ASD issues in a youngster, juvenile, or grown-up, pushed by the rising utilization of machine learning methods in the exploration aspects of clinical diagnosis. Three separate non-clinical ASD datasets are utilized to test the proposed strategies. There are 292 cases and 21 qualities in the first dataset on kid ASD screening. The second dataset is for screening grown-ups for autism spectrum disorder, and it comprises of 704 cases with 21 qualities. The juvenile autism spectrum disorder (ASD) screening dataset has 21 qualities and 104 cases. Information for grown-ups, youngsters, and teenagers were evaluated for autism utilizing an assortment of machine learning strategies, and the outcomes emphatically recommend that CNN-based expectation models work best. Their precision was 99.53%, 98.30%, and 96.88%, separately.

Keywords: Autism Spectrum Disorder (ASD), Computer-Aided Diagnosis, Autism Screening. Machine Learning, Screening



ISSN: 2320-3714 Volume 1 Issue 3 March 2022 Impact Factor: 10.2 Subject Engineering

1. INTRODUCTION

Autism spectrum infection (ASD) is a developing scourge that influences individuals, everything being equal. The subject's personal and actual prosperity might be impressively aided by early diagnosis of this neurological condition. Early distinguishing proof of human sicknesses in view of a great many wellbeing and physiological boundaries presently seems doable, because of the rising utilization of machine learning-based models for such expectations. Along these lines, we've focused on it to become familiar with the reasons for ASD disorders and how to treat them. Since there are various different psychological instabilities whose somewhat couple of side effects are strikingly like those of ASD, detecting the condition might challenge. Formative issues in the mind are at the base of autism spectrum disorder. An individual with Autism Spectrum Disorder frequently misses the mark on interactive abilities and correspondence capacities important to take part in significant associations with others. This frequently lastingly affects an individual's life. It is fascinating to think about how conceivable it is that this ailment has both ecological and genetic causes. This condition frequently first appears around the age of three and may last an individual's entire life. Patients with this condition can't be relieved, but early location might assist with postponing the sickness' movement for some time. Researchers have accepted that human qualities are to be faulted for ASD, however they have neglected to pinpoint the disorder's exact starting points. The human genome assumes a part in forming the climate wherein an individual develops. Low birth weight, having a kin with autism spectrum disorder, having old guardians, and so on is all chance variables for the improvement of the disorder. In any case, there are issues with social contact and correspondence, for example:

- Unsuitable chuckling and giggling
- Absence of pain perception
- Poor ability to maintain eye contact
- Inadequate reaction to auditory cues
- It's possible they don't want to be cuddled and
- Unable to show emotions via body language
- Isolation from other people



ISSN: 2320-3714 Volume1 Issue 3 March 2022 Impact Factor: 10.2 Subject Engineering

- Adhering unsuitable items
- Want to be on your own
- Echoing phrases, words, etc.

Individuals on the autism spectrum often struggle with narrowed interests and rigid routines. Here are some concrete instances of each kind of conduct.

- Engaging in a pattern of conduct, such as saying the same thing again and over.
- When a modification is made to the Person's usual routine, they get agitated.
- Taking a passing fascination with particulars of the subject, such as figures, facts, etc.
- Somewhat less reactive to external stimuli (light, sound, etc.).

The symptoms of autism spectrum disorder (ASD) may be mitigated and the quality of life for those who suffer from ASD can be greatly enhanced with early identification and treatment. However, no medical process or test exists to identify autistic individuals. Signs of autism spectrum disorder are often detectable via casual observation. Typically, parents and teachers are the ones who notice the signs of autism spectrum disorder in school-aged children and teenagers. The school's special education staff then conducts an assessment of the student's ASD symptoms.

The school staff recommended that the students get the necessary screenings from their primary care physicians. Because certain symptoms of ASD may overlap with those of other mental health conditions, diagnosing ASD in adults is far more challenging than doing so in older children and adolescents. Behavioral changes in a child may be identified by observation as early as 6 months of age, although Autism specific brain imaging can only be identified after 2 years of age.

This paper's contents are structured as follows: In the first section, we provide an overview of the Autism Spectrum Disorder issue and the difficulties that individuals with the disorder encounter. Part 2 provides a summary of current literatures that discuss the development of ASD detection methods. Dataset descriptions for this research can be found in Section 3, and subsequent sections detail the methods used throughout this work in further detail.



ISSN: 2320-3714 Volume 1 Issue 3 March 2022 Impact Factor: 10.2 Subject Engineering

2. LITERATURE SURVEY

Vaishali R, Sasikala R. et al. (2018) has recommended utilizing ideal conduct sets as a demonstrative device for autism. In this review, a multitude knowledge based parallel firefly highlight choice covering was tried on a dataset for diagnosing autism spectrum disorder (ASD) that had 21 qualities. The examination's invalid speculation suggests that negligible component subsets might further develop a machine learning model's grouping execution. Ten of the ASD dataset's 21 qualities were viewed as enough for making the qualification among ASD and non-ASD patients utilizing a Multitude insight based single-objective double firefly highlight determination system. By laying out ideal component subsets with a typical precision of 92.12%-97.95%, about identical to the typical exactness gave by the total ASD demonstrative dataset, the discoveries got with this technique offer help for the hypothesis.

Fadi Thabtah et al. (2017) have proposed a machine learning transformation and DSM-5 ASD screening device. At least one targets in screening for ASD have been met by means of the utilization of a screening instrument. In this work, the creator gauged the advantages and downsides of a few ways to deal with ordering people with ASD utilizing Machine Learning. The writer planned to cause to notice the irregularity between current ASD screening instruments and the DSM-IV, as opposed to the DSM-5, handbook.

M. S. Mythili, A. R. Mohamed Shanavas et al. (2014) characterization techniques put together examination with respect to autism spectrum disorder. The essential target of this article was to distinguish the autism issue and its seriousness. This Brain Organization dissects understudy conduct and kinships utilizing SVM and Fluffy techniques carried out in WEKA.

J. A. Kosmicki1, V. Sochat, M. Duda and D.P. Wall Et al. (2015) have speculated about a procedure for tracking down the littlest conceivable arrangement of demonstrative rules for autism. The creators of this study surveyed the clinical diagnosis of ASD utilizing a machine learning procedure. A gathering of youngsters' ways of behaving that fall inside the autism spectrum were exposed to the ADOS. The four-section ADOS. Bit by bit in reverse component recognition on score sheets from 4540 individuals was performed utilizing 8 unmistakable machine learning



ISSN: 2320-3714 Volume 1 Issue 3 March 2022 Impact Factor: 10.2 Subject Engineering

techniques in this review. With a general exactness of 98.27% and 97.66%, individually, it utilizes 9 of the 28 ways of behaving from module 2 and 12 of the 28 ways of behaving from module 3 to show an ASD risk.

Li B, A. Sharma, J Meng, S. Purushwalkam, E. Gowen et al. (2017) have employed machine learning classifiers to identify autistic persons by a behavioral criterion: mimicry. This research was conducted to learn more about the underlying issue around discriminative test circumstances and kinematic characteristics. There are 16 people with ASC included in the dataset, each of whom performed a set of hand motions. In this work, 40 kinematic constraints were derived using machine learning techniques from 8 imitation circumstances. This study demonstrates that it is possible to use machine learning techniques to assess high-dimensional data and accurately classify autistic individuals based on a small sample size. Va (87.30%), CHI (80.95%), IG (80.95%), Correlation (84.13%), CFS (84.13%), and "no feature selection" (80.00%) are the highest sensitivity rates obtained by RIPPER on the AQ-Adolescent dataset.

It is obvious from the above examined segment that there is most certainly a need to investigate the chance of applying profound learning based models for the discovery of ASD in human populace. The greater part of the work talked about above utilize ordinary machine learning draws near and consequently are restricted in their presentation. In this work, execution of a few machine learning models has been contrasted with that of the profound learning model for this reason. Separate models have been arranged for isolated populace set (examined in segment beneath) and thought about exclusively

3. METHODOLOGY

Pre-handling of information, preparing and testing with determined models, appraisal of results, and ASD expectation are completely displayed in Figure 1 as a feature of the proposed work process. Python is utilized for this venture's backend.

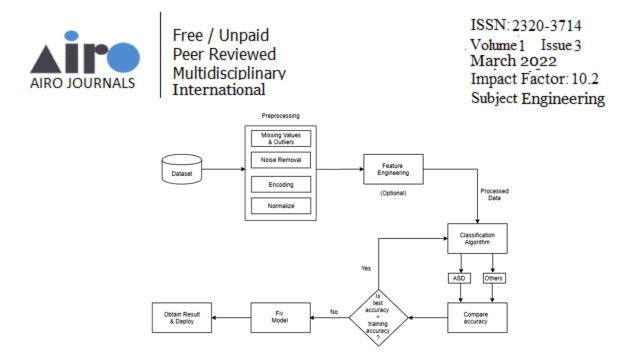


Figure 1: Methods for Identifying Autism Spectrum Disorder

3.1.Data Pre-Processing

To figure out a lot of crude information, a strategy called "information pre-handling" is utilized. Because of many slip-ups and missing numbers, true information is frequently untrustworthy and capricious. Great results are generally the result of well-preprocessed information. To manage missing qualities, exception recognizable proof, information discretization, information decrease (aspect and numerosity decrease), and so on, different information pre-handling strategies are utilized. The attribution approach was utilized to settle the issue of missing qualities in these datasets.

3.2.Training and Testing Model

The entire dataset has been isolated into equal parts, with 80% devoted to the preparation stage and 20% to the testing stage. Once more, preparing information has been isolated in half for cross-approval. The datasets are parted 80:20 with the preparation dataset being the bigger of the two. Grouping results for the last preparation, testing, and approval sets are displayed in Figure 2.

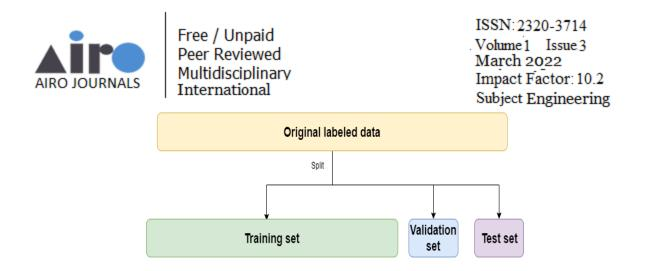


Figure 2: Complete Data Sets for Training, Testing, and Validation

3.2.1. Support Vector Machine (SVM)

Support vector machines (SVMs) are a sort of direct regulated machine learning utilized in order and relapse. The framework is an example acknowledgment instrument. It doesn't prompt the overfitting issue. SVM separates between classes by laying out a limit.

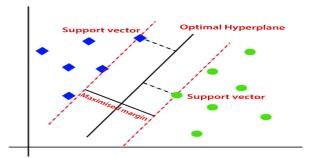


Figure 3: An SVM classifier

3.2.2. Naïve Bayes (NB)

One sort of managed learning calculation is the credulous Bayes classifier. This model creates new data and depends on the hypothesis of joint likelihood. Gullible Bayes is a deduction strategy that underestimates freedom. When contrasted with the SVM and ME displays, it calls for considerably less investment to prepare. It takes in the earlier likelihood and the probability for a dataset and yields the back likelihood.



ISSN: 2320-3714 Volume 1 Issue 3 March 2022 Impact Factor: 10.2 Subject Engineering

3.2.3. Convolutional Neural Network (CNN)

As mentioned in CNN is a deep learning approach that may be used to construct models for a wide range of situations. It is an analogous feed-forward neural network to the human brain. In addition to the input and output layers, a typical CNN model also includes many additional types of layers, such as convolution, max pooling, fully connected, and normalization layers. Matrix multiplication followed by a bias offset may be used to calculate their activation functions. Here is a basic CNN diagram for your perusal:

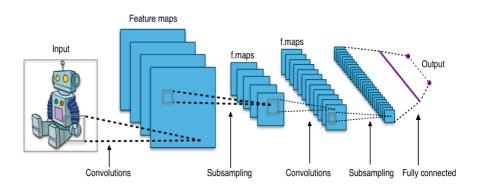


Figure 4: Modeling a CNN's Primitive Components

3.2.4. Logistic Regression (LR)

LR is a relapse strategy for concentrating on subordinate factors that take only two potential qualities. It can give paired results, either 0 or 1. For the dataset with consistent qualities, it is used. It depicts the association between one paired subordinate variable and one ostensible or normal free factor. The sigmoidal capability is a decent image for it.

3.2.5. K- Nearest Neighbor (KNN)

KNN is the easiest directed learning strategy. It very well might be utilized to grouping and relapse issues. Accepts encompassing information is equivalent. The 'K' part determines the expected number of seed focuses. Choosing it appropriately will assist with limiting mix-ups. Accordingly,



it is predicated on the idea of nearness, which might allude to either physical or applied closeness. Euclidean distance is the most frequently utilized distance metric.

3.2.6. Artificial Neural Network

An ANN is an organization of neurons that is associated here and there. A bunch of information values and loads are doled out to every neuron cell. Forward brain networks are the most well-known sort of fake brain organization. There is just a single way for information to go across this organization, and it's forward. The information layer, the secret layer, and the result layer are the three essential parts of a multi-facet organization. The organization incorporates no sort of cycle or circle.

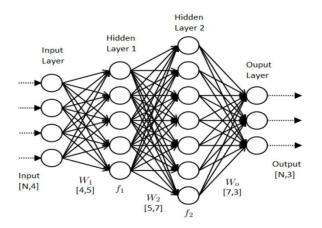


Figure 5: Artificial Neural Network

4. RESULT AND DISCUSSION

The explicitness, responsiveness, and exactness of the outcome are assessed utilizing the disarray grid and arrangement report. How well the model is prepared will decide the result.

4.1.Performance Evaluation metrics

The viability of a grouping model in gathering a goal might be assessed by following its exhibition measurements. Measurements for checking execution are utilized to the test dataset to evaluate how well the characterization model performed. Measurements like disarray frameworks,



ISSN: 2320-3714 Volume 1 Issue 3 March 2022 Impact Factor: 10.2 Subject Engineering

accuracy, review, and bogus positive rates ought to be in every way thought about while evaluating a model's viability. The presentation pointers are determined utilizing the accompanying formulae:

Predictive ASD values			
Actual ASD values	True positive (TP)	False Positive (FP)	
	False Negative (FN)	True Negative (TN)	

Table 1: Components of an Ambiguity Matrix

For ASD screening information spreading over grown-ups, youngsters, and teenagers, exploratory discoveries of an assortment of machine learning strategies utilizing all elements determination have been introduced. Here, each of the 21 qualities are utilized to decide the prescient model's exactness, responsiveness, and particularity. The Gullible Inclination technique has been executed utilizing Gaussian NB. The RBF Bit with a gamma worth of 0.1 was utilized in the SVM examination. The norm for KNN is N=5. Adam Enhancer was utilized in ANN with a 0.01% learning rate and 100 cycles. To prepare a convolutional brain organization, we utilized the Relu initiation capability, the Adam enhancer, the twofold cross-entropy misfortune capability, 16 and 32 channels, and 0.5 dropouts more than 150 cycles. Definite beneath are the general presentation measurements for each machine learning classifier across every one of the three datasets:

 Table 2: Data from Adult Screenings for Autism Spectrum Disorder

Classifier	Specificity	Sensitivity	Accuracy
Logistic Regression	1.4578	1.8585	87.85
SVM	1.6583	1.7777	86.23
Naive Bayes	1.3245	87.85	85.33
KNN	1.2369	1.3259	84.64
ANN	1.8745	1.9476	86.32
CNN	2.3	1.7349	88.42



Table 3: Summary Data	from Screening for A	Autism Spectrum Dis	order in Children

Classifier	Specificity	Sensitivity	Accuracy (%)
Logistic	2.1	1.8566	100.20%
Regression			
SVM	2.1	1.8568	100.20%
Naive Bayes	1.8531	1.8543	54.12%
KNN	1.8531	1.7153	99.24%
ANN	1.8531	2.1	100.20%
CNN	2.1	1.8567	100.20%

While assessing a few machine learning models on a dataset of pediatric ASD analyze, specialists found that the first dataset's precision went from 99.24% to 100.20%. With K=5, the K-NN classifier accomplished a most minimal exactness of 99.24%. On the first dataset, CNN, SVM, ANN, and LR all accomplished an expectation exactness of 100.20%.

Table 4: Comprehensive Data from Adolescent Screening for Autistic Spectrum Disorder

Classifier	Specificity	Sensitivity	Accuracy (%)
Logistic Regression	2.1	1.7777	87.23
SVM	2.1	1.6666	71.45
Naive Bayes	1.8531	1.9999	87.23
KNN	1.8531	1.4444	71.45
ANN	2.1	1.3333	87.23
CNN	2.1	1.7895	85.77

While assessing a few machine learning models on the ASD Juvenile diagnosis dataset, specialists observed that their expectations were inside the first dataset's mistake edges. The most reduced



ISSN: 2320-3714 Volume1 Issue 3 March 2022 Impact Factor: 10.2 Subject Engineering

precision was accomplished utilizing a K-NN classifier with K=5. On the essential dataset, CNN classifiers had the best forecast precision.

6. CONCLUSION

A few machine learning and profound learning strategies were tried for their capacity to analyze Autism Spectrum Disorder in this review. Models created for ASD diagnosis utilizing non-clinical datasets from youngsters, teenagers, and grown-ups were assessed utilizing an assortment of execution evaluation pointers. Conversely, the CNN-based model outflanked any remaining model-building techniques on the other two datasets, emphatically showing that it very well may be utilized to identify ASD rather than the more conventional machine-learning classifier that had been proposed in past examinations.

REFERENCES

- Baihua Li, Arjun Sharma, James Meng, Senthil Purushwalkam, and Emma Gowen. (2017) "Applying machine learning to identify autistic adults using imitation: An exploratory study." PloS one, 12(8): e0182652.
- Constantino, John N., Patricia D. Lavesser, Y. I. Zhang, Anna M. Abbacchi, Teddi Gray, and Richard D. Todd. (2007) "Rapid quantitative assessment of autistic social impairment by classroom teachers." Journal of the American Academy of Child & Adolescent Psychiatry 46(12): 1668-1676.
- Daniel Bone, Chi-Chun Lee, Matthew P. Black, Marian E. Williams, Sungbok Lee, Pat Levitt, and Shrikanth Narayanan. (2014). "The psychologist as an interlocutor in autism spectrum disorder assessment: Insights from a study of spontaneous prosody." Journal of Speech, Language, and Hearing Research, 57(4): pp.1162-1177.
- Daniel Bone, Matthew S. Goodwin, Matthew P. Black, Chi-Chun Lee, Kartik Audhkhasi, and Shrikanth Narayanan. (2015) "Applying machine learning to facilitate autism diagnostics: pitfalls and promises." Journal of autism and developmental disorders 45(5): 1121-1136.



ISSN: 2320-3714 Volume1 Issue 3 March 2022 Impact Factor: 10.2 Subject Engineering

- Dennis P. Wall, Rebecca Dally, Rhiannon Luyster, Jae-Yoon Jung, and Todd F. DeLuca. (2012) "Use of artificial intelligence to shorten the behavioral diagnosis of autism." PloS one, 7(8): e43855.
- Dennis Paul Wall, J. Kosmicki, T. F. Deluca, E. Harstad, and Vincent Alfred Fusaro. (2012) "Use of machine learning to shorten observationbased screening and diagnosis of autism." Translational psychiatry, 2(4): e100.
- 7. Fadi Fayez Thabtah (2017), "Autistic Spectrum Disorder Screening Data for children," https://archive.ics.uci.edu/ml/machine-learningdatabases/00419/, 2017
- Fadi Thabtah. (2017) "ASD Tests. A mobile app for ASD screening." www.asdtests.com [accessed December 20th, 2017].
- Fadi Thabtah. (2017). "Autism spectrum disorder screening: machine learning adaptation and DSM-5 fulfillment." In Proceedings of the 1st International Conference on Medical and Health Informatics, pp. 1-6. ACM.
- J. A. Kosmicki, V. Sochat, M. Duda, and D. P. Wall. (2015) "Searching for a minimal set of behaviors for autism detection through feature selection-based machine learning." Translational psychiatry, 5(2): e514.
- M. S. Mythili, and AR Mohamed Shanavas. (2014) "A study on Autism spectrum disorders using classification techniques." International Journal of Soft Computing and Engineering (IJSCE), 4: 88-91.
- 12. Thabtah, Fadi, Firuz Kamalov, and Khairan Rajab. (2018) "A new computational intelligence approach to detect autistic features for autism screening." International journal of medical informatics 117: 112-124.
- 13. Thabtah, Fadi. "Machine learning in autistic spectrum disorder behavioral research: A review and ways forward. (2018) "Informatics for Health and Social Care: 1-20.
- 14. Vaishali, R., and R. Sasikala. "A machine learning based approach to classify Autism with optimum behaviour sets. (2018) "International Journal of Engineering & Technology 7(4): 18.

Author's Declaration

I as an author of the above research paper/article, here by, declare that the content of this paper is prepared by me and if any person having copyright issue or patent or anything other wise related to the content, I shall always be



ISSN: 2320-3714 Volume 1 Issue 3 March 2022 Impact Factor: 10.2 Subject Engineering

legally responsible for any issue. For the reason of invisibility of my research paper on the website/amendments /updates, I have resubmitted my paper for publication on the same date. If any data or information given by me is not correct I shall always be legally responsible. With my whole responsibility legally and formally I have intimated the publisher (Publisher) that my paper has been checked by my guide (if any) or expert to make it sure that paper is technically right and there is no unaccepted plagiarism and the entire content is genuinely mine. If any issue arise related to Plagiarism / Guide Name / Educational Qualification / Designation/Address of my university/college/institution/ Structure or Formatting/ Resubmission / Submission / Copyright / Patent/ Submission for any higher degree or Job/ Primary Data/ Secondary Data Issues, I will be solely/entirely responsible for any legal issues. I informed that the most of the data from the website is invisible or shuffled or vanished from the data base due to some technical fault or hacking and therefore the process of resubmission is there for the scholars/students who finds trouble in getting their paper on the website. At the time of resubmission of my paper I take all the legal and formal responsibilities, If I hide or do not submit the copy of my original documents (Aadhar/Driving License/Any Identity Proof and Address Proof and Photo) in spite of demand from the publisher then my paper may be rejected or removed I website anytime and may not be consider for verification. I accept the fact that as the content of this paper and the resubmission legal responsibilities and reasons are only mine then the Publisher (Airo International Journal/Airo National Research Journal) is never responsible. I also declare that if publisher finds any complication or error or anything hidden or implemented otherwise, my paper may be removed from the website or the watermark of remark/actuality may be mentioned on my paper. Even if anything is found illegal publisher may also take legal action against me

Viplav Soliv
