

ISSN: 2320-3714 Volume 4 Issue 3 December 2022 Impact Factor: 10.1 Subject Botany

EXPLORING THE RICHNESS AND DIVERSITY OF ARBUSCULAR MYCORRHIZAL FUNGI IN THE RHIZOSPHERE OF FLEMINGIA VESTITA BENTH EX BAKER

Pokala Subbarami Reddy Research Scholar Botany Dr. Krishan Pal (Professor) Glocal School of Science

DECLARATION: I AS AN AUTHOR OF THIS PAPER /ARTICLE, HERE BY DECLARE THAT THE PAPER SUBMITTED BY ME FOR PUBLICATION IN THE JOURNAL IS COMPLETELY MY OWN GENUINE PAPER.IFANY ISSUE REGARDING COPYRIGHT/PATENT/ OTHER REAL AUTHOR ARISES, THE PUBLISHER WILL NOT BELEGALLY RESPONSIBLE. IF ANY OF SUCH MATTERS OCCUR PUBLISHER MAY REMOVE MY CONTENT FROM THE JOURNAL WEBSITE .FOR THE REASON OF CONTENT AMENDMENT/OR ANY TECHNICAL ISSUE WITH NO VISIBILITY ON WEBSITE/UPDATES, I HAVE RESUBMITTED THIS PAPER FOR THE PUBLICATION. FOR ANY PUBLICATION MATTERS OR ANY INFORMATION INTENTIONALLY HIDDEN BY ME OR OTHERWISE, ISHALL BELEGALLY RESPONSIBLE (COMPLETE DECLARATION OF THE AUTHOR AT THE LAST PAGE OF THIS PAPER/ARTICLE

Abstract

The vesicular-arbuscular mycorrhizal (VAM) parasite, some of the time alluded to as arbuscular mycorrhizal (AM) fungi, are a kind of endomycorrhiza that structure personal connections with most of plant species. Meanwhile, through the symbiotic connection, they extraordinarily improve the admission of supplements as a trade-off for photosynthates and lessen pressure welcomed on by biotic and abiotic causes. The current review examined the diversity and Arbuscular mycorrhizal (AM) of a couple of restorative plants as well as assessing the settlement shaping units of local fungi. The concentrate likewise looked to measure and disconnect the number of inhabitants in Arbuscular mycorrhizal (AM) spores from the rhizospheric soil of a couple of huge restorative plants from the school grounds' greenhouse. Rhizospheric soil fungi were found in generally excellent diversity in each of the three of the picked restorative plants, Aloe vera, Curcuma longa, Allium sativum, Withania somnifera and Camellia sinensis.

Keywords: Arbuscular Mycorrhizal Fungi, Richness, Diversity, Rhizosphere, Flemingia vestita Benth ex Baker



ISSN: 2320-3714 Volume 4 Issue 3 December 2022 Impact Factor: 10.1 Subject Botany

1. INTRODUCTION

Known as one of the repetitive endomycorrhizae around the world, arbuscular mycorrhizal (AM) fungi are a type of commit symbiotic fungi that have a place with the phylum Glomeromycota. The AM fungi are vital for the soil microbiota and have colonized more than 80% of the earthly plants in the regular ecosystem, which traverses scopes from sub-polar to tropical, as well as low-lying bogs to high-height slope grass. Aglaophyton major is the site of the symbiotic association between AM growth and earthly plants that goes back 400 million years. The spores from Acaulospora and Scutellospora species were tracked down in the inside of the plants and were in great safeguarding. It was deduced from the fossil records that AM parasite were crucial for most of the regular earthly ecosystem's arrangement.

A lot of supplements and water consumption from the soil are essential for plant growth at all stages. In any case, they take part in circuitous interactions with the soil climate through the AM growth as opposed to coordinate ones. There are three primary parts to AM fungi, which are as per the following:

- > The actual roots furnish the fungi with carbon as sugars.
- Arbuscules are framed by more than once parting into two unique bearings inside the cortical cells of roots, which act as an extension between the fungal and plant cytoplasm.
- The extraradical hyphae's construction supports the take-up of supplements. These AM fungal parts foster personal connections with their host plants, which enormously improves the admission of mineral supplements and decreases biotic and abiotic stress. Accordingly, AM fungi have colossal potential for use as biofertilizer in the agribusiness business.

1.1. Isolation of AM fungi spores

> Wet sieving and decanting techniques

Before the partition of AMF spores, the examples were permitted to air dry for three to four days. With just the right amount of change, the strategies for tapping and wet filtering as illustrated by Gerdemann and Nicolson were utilized to eliminate the fungal spores. Subsequent to adding around 10 g of the air-dried example to 100 mL of faucet water, the combination was viciously



ISSN: 2320-3714 Volume 4 Issue 3 December 2022 Impact Factor: 10.1 Subject Botany

mixed for 30 seconds with a glass bar. To move the heavier particles and natural components to the base layer of the jars, the suspension was permitted to agree to ten to fifteen seconds. Four standard sifters (U.S. Standard Sifter series, Double MFG. Co., Chicago) were utilized to empty the suspension step by step. With a measurement of 300 μ m, the top strainer had the biggest openings, trailed by three different sifters with widths of 125 μ m, 106 μ m, and 63 μ m, in a specific order. Until the suspension at the top layer turned clear, the decantation method was rehashed. Utilizing a wash bottle, each filtering that was kept on different strainers was tapped into an alternate petri dish and marked with the size of the sifter for an ensuing purging method.

> Arbuscular Mycorrhizal Fungi and Root Exudates

Various examinations have been led on AMF and root exudates. A fundamental piece of the AMF laying out advantageous interaction is played by root exudates. Just when signs are delivered by the host roots might the AMF advantageous interaction and contamination at any point structure flourish? Root exudates, which are deciphered by AMF as a sign from the plant, can be utilized to identify the presence of a plant have. The rhizosphere microbial local area is different in plants colonized by AMF contrasted with non-mycorrhizal plants, and this outcomes in changes to the root breath rate, quality, and amount of exudates. It has been exhibited that AM colonization changes the amount and nature of host root exudates as well as the soil microscopic organisms' chemotactic response. It has been shown that exudates from tomato roots filled in vitro and colonized by Glomus intraradices adjust the chemotactic reaction of P. nicotianae zoospores. Root exudation can be changed both subjectively and quantitatively by mycorrhizal fungi. Mycorrhizal organism and mycorrhizosphere microbiota have explicit associations, and various examinations have validated the way that soil microbes affect mycorrhizal beneficial interaction.

1.2. Rhizosphere



ISSN: 2320-3714 Volume 4 Issue 3 December 2022 Impact Factor: 10.1 Subject Botany

The complicated associations among plants and the animals that live in closeness to the roots control the dynamic rhizosphere. Root exudates' structure and example impact microbial movement and populace sizes, which thusly influence the microarthropods and nematodes that coexist in this climate. Plants and rhizosphere life forms can have gainful or hindering interactions, which ultimately influences plant improvement and root capability. Moreover, animals that don't straightforwardly damage or assist plants with yet doing detectably affect their growth and efficiency might be found in the rhizosphere. To control microorganisms, advance plant growth, and diminish the natural impact of farming and plant creation, a more profound cognizance of the soil-root and soil-seed connection point is required. Using life forms that advance plant growth and utilizing biocontrol synthetic substances to hinder weeds and plant illnesses are two benefits of exploring the rhizosphere. Moreover, rhizosphere organic entities can be utilized as bioremediation specialists for sullied soils and to advance the improvement of stable soil totals. This zone of upgraded supplements, biotic movement, and interactions can be controlled to further develop plant efficiency and natural quality, gave that the ecology and biota of the rhizosphere are better perceived.

1.3. Flemingia Vestita Benth Ex Baker

In Meghalaya, Upper east India, Flemingia vestita Benth. ex Baker (Fabaceae) is a local plant. It yields an exceptionally significant palatable root tuber with a high market esteem nearby. It has a genuinely delicious, sweet, and nut-like flavor when eaten crude. Furthermore, Meghalayan native utilize its root-tuber strip in conventional medication as a treatment for worm contaminations. The utilization of this plant's tuberous root as a vermifuge and vermicide has been approved by the anthelmintic strength of materials got from it. Various plants in Meghalaya have been read up for their natural elements and possible health advantages. Mycorrhizal research has, be that as it may, not been done regularly. Considering this, the ongoing review was led to grasp the AMF diversity of F. vestita in field and trap settings.

2. LITERATURE REVIEW



ISSN: 2320-3714 Volume 4 Issue 3 December 2022 Impact Factor: 10.1 Subject Botany

For specialists wishing to explore the complex elements of supplement take-up in mycorrhizal plants, Motsara and Roy (2008) give an extensive and valuable direction to setting up a lab dedicated to plant supplement examination. As well as giving far reaching strategies to precisely estimating crucial plant supplements, their aide features the need of cautious lab methods, hardware, and information investigation to ensure the exactness and repeatability of exploration results. Motsara and Roy furnish researchers with the devices and conventions expected to complete exhaustive examinations into the complex interactions between mycorrhizal fungi and plant supplement digestion, subsequently working with a more profound comprehension of the perplexing symbiotic relationships that support plant-mycorrhizal associations. This is accomplished by joining hypothetical experiences with reasonable applications.

The extensive audit by Naher et al. (2013) accentuates the many benefits of mycorrhizal associations in tropical harvest advancement. Their outcomes feature the basic job that mycorrhizal fungi play in expanding crop yields by further developing phosphorus assimilation and reinforcing protection from ecological difficulties like saltiness and dry season. As per the survey, mycorrhizal beneficial interaction advances a lessening in the requirement for substance manures, offering an economical strategy for horticulture that is earth harmless for tropical districts. The capability of mycorrhizal fungi to help rural flexibility and maintainability is featured in this writing blend, which likewise offers a thorough structure for future review and genuine application in tropical cultivating frameworks.

A careful examination concerning the existence and geographic dissemination of arbuscular mycorrhizal fungi in the horticultural climate of the Malakand division in Pakistan's North West Wilderness Territory is given by Nasrullah et al. (2010). Their decisions, which came from examining an assortment of soil tests, obviously show that arbuscular mycorrhizal fungi are available wherever the locales were researched. Besides, their examination shows a critical disparity in the pervasiveness of these fungi, with more prominent rates noted in the setting of wheat crops rather than maize crops. This uniqueness gives significant experiences into the multifaceted elements managing crop-fungi interactions around here by featuring the possibly



ISSN: 2320-3714 Volume 4 Issue 3 December 2022 Impact Factor: 10.1 Subject Botany

fluctuating impacts of agrarian practices or harvest explicit attributes on the predominance and dissemination of these favorable symbiotic fungi.

In Espírito Santo and Bahia, Brazil, Trindade, Siqueira, and Stürmer (2006) completed a careful report on the assortment of arbuscular mycorrhizal parasite (AMF) associated with papaya plants. A sum of 35 AMF species from 10 distinct genera were recognized by their review, exhibiting an outstanding diversity. The most well-known genera were Glomus, Acaulospora, and Gigaspora. The review uncovered that papaya roots have a high level of AMF colonization, going from 63 to 77%. These outcomes feature the basic job these fungi play in supporting supplement take-up and helping the growth and advancement of papaya plants, and they illuminate the wide diversity of AMFs present nearby. The aftereffects of this study add as far as anyone is concerned of the complex symbiotic relationships that exist among AMF and papaya. This information is helpful for working on horticultural maintainability nearby and upgrading papaya creation strategies.

Van Straalen (2008) underscores how significant soil microbes are for keeping up with plant diversity and expanding efficiency, particularly arbuscular mycorrhizal fungi (AMF). The review underscores soil microorganisms' frequently undervalued significance and their fundamental job in keeping up with ecosystem usefulness. Specifically, AMF are notable for their capacity to help plant flexibility against abiotic stresses, advance supplement retention in plants, and go about as a boundary against an assortment of plant sicknesses. This work features the basic requirement for an exhaustive comprehension of soil microbial communities' capability in supporting hearty and tough ecosystems by filling in as a significant indication of the complex connection between plant wellbeing and these communities.

3. RESEARCH METHODOLOGY

3.1.Sample collection

Soil was taken from the rhizospheric zone of five restorative plants, in particular Mentha sp., Bryophyllum sp., Adhatoda vasica, Andrographis paniculata, and Ocimum sanctum from the



ISSN: 2320-3714 Volume 4 Issue 3 December 2022 Impact Factor: 10.1 Subject Botany

grounds of G.C. School, to disconnect fungal settlements from this soil. The soil that adhered to the root was assembled and aseptically moved to the lab in clean plastic sacks.

3.2. Isolation of Arbuscular Mycorrhizal (AM) spores

To isolate and count native fungi from rhizospheric soil in potato dextrose agar, the serial dilution method is utilized. The process of Wet Sieving and Decanting was used to extract spores from the soil. The spores were separated from the soil samples using a sieve with diameters ranging from 63 to 250 μ m.In order to preserve the spore-associated structures, such as connected hyphae, hyphal terminus, bulbous suspensor, etc., centrifugation in sucrose and/or aggressive spore washing were avoided during this process. We carefully sieved soil debris and roots to look at the hyphae that were attached—hyphae that might hold adhering spores. Spores that had been sieved were submerged in water and examined under reflected light using a steriomicroscope. Spores were counted using plastic petriplates since the disk was hydrophobic and the plate's base was flat. Dishes with a diameter of 85 μ m were utilized. The color of the spore (as determined by reflected light), the kind of hyphal attachment, the overall nature of the spore contents, the dull on shining spore surface, the general spore morphologies, etc. were among the spore features that were noted.

3.3. Diagnostic slide

The spores that were extracted were adhered to a glass slide using PVLG (polyvinyl alcohol-lactic acid glycerol) as a mounting medium. Next, the spores were examined under a compound microscope (100-1000X) to determine their unique morphological features, such as size, shape, wall properties, etc.

4. DATA ANALYSIS

4.1. Spore Identification

The guidebook for identifying AM fungus was used to identify the spores. The spores were diagnosed using the INVAM worksheet. Spore color, size, and shape; number of spore walls; color, thickness, and ornamentation; hyphal attachment; form and kind of occlusions; and other features are used to identify the genus.



Table 1: Taxonomic data and medicinal properties of selected plants

S.No.	Name of medical plant	Vernacular	Family	Medicinal properties
		name		
1	Aloe vera	Gheekuvar	Asphodelaceae	Skin ailments, digestive issues,
				inflammation
2	Curcuma longa	Haldi	Zingiberaceae	Anti-inflammatory, antioxidant,
				digestive aid
3	Allium sativum	Lahsun	Amaryllidaceae	Immune booster, cardiovascular
				health, antimicrobial
4	Withania somnifera	Ashwagandha	Solanaceae	Stress relief, cognitive enhancement,
				immune modulation
5	Camellia sinensis	Chai, Green	Theaceae	Antioxidant, weight management,
		tea		cardiovascular health

Five medicinal plants, each with unique therapeutic characteristics, are listed in Table 1. Aloe vera, a member of the Asphodelaceae family, is well known for its ability to relieve inflammation, digestive problems, and skin conditions. Curcuma longa, also referred to as haldi and a member of the Zingiberaceae family, is well-known for its digestive advantages as well as its strong antiinflammatory and antioxidant qualities. Lahsun, also known as Allium sativum, is a member of the Amaryllidaceae family and is prized for its antibacterial, immune-stimulating, and cardiovascular health benefits. Withania somnifera, a member of the Solanaceae family and common name for ashwagandha, has been linked to immunological modulation, stress reduction, and improved cognitive function. Last but not least, the Theaceae family plant Camellia sinensis, also known as Chai or green tea, is valued for its antioxidant properties, support for cardiovascular health, and ability to help with weight control. Together, these therapeutic plants offer a wide range of health advantages, and both conventional and complementary medicine have made extensive use of them.

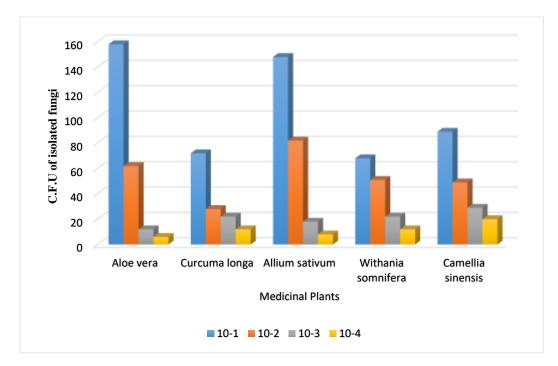


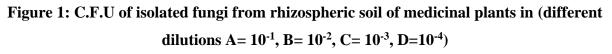
ISSN: 2320-3714 Volume 4 Issue 3 December 2022 Impact Factor: 10.1 Subject Botany

Table 2: C.F.U of isolated fungi from rhizospheric soil of medicinal plants in different

dilutions

S.No.	Name of	Local name	10-1	10-2	10-3	10-4
	medical plants					
1	Aloe vera	Gheekuvar	158	62	12	6
2	Curcuma longa	Haldi	72	28	22	12
3	Allium sativum	Lahsun	148	82	18	8
4	Withania somnifera	Ashwagandha	68	51	22	12
5	Camellia sinensis	Chai, Green tea	89	49	29	20







ISSN: 2320-3714 Volume 4 Issue 3 December 2022 Impact Factor: 10.1 Subject Botany

It appears that four distinct properties (10-1, 10-2, 10-3, and 10-4) pertaining to the yield or qualities of several medicinal plants are represented quantitatively in this table [Table 2]. The plant known locally as aloe vera, or Gheekuvar, has the greatest values for 10-1 (158) but relatively lower values for the other qualities, indicating that the first aspect is one of its special strengths. Following with somewhat high levels in 10-1 (72) and somewhat low values in the other qualities is Curcuma longa, sometimes referred to as Haldi locally. Lahsun, also known as Allium sativum, has exceptionally high scores in 10-1 (148) and 10-2 (82), indicating a possible advantage in these two areas. Ashwagandha, scientifically known as Withania somnifera, shows moderate values in each of the four qualities, indicating a balanced performance in these categories. Camellia sinensis, also known as chai or green tea, consistently performs well across all evaluated features, as evidenced by its moderate to high ratings in all qualities. All things considered, the table offers a quantitative comparison of the chosen medicinal plants, perhaps revealing their relative production or effectiveness in the designated categories.

S.No.	Name of the medicinal	Arbuscular Mycorrhizal (AM) spore population
	plants	(50gm-1)
1	Aloe vera	76 ± 0.6
2	Curcuma longa	108 ± 0.4
3	Allium sativum	90 ± 0.5
4	Withania somnifera	96 ± 0.3
5	Camellia sinensis	1190.5

Table 3: Arbuscular mycorrhizal (AM) spore population (50gm⁻¹) of medicinal plants

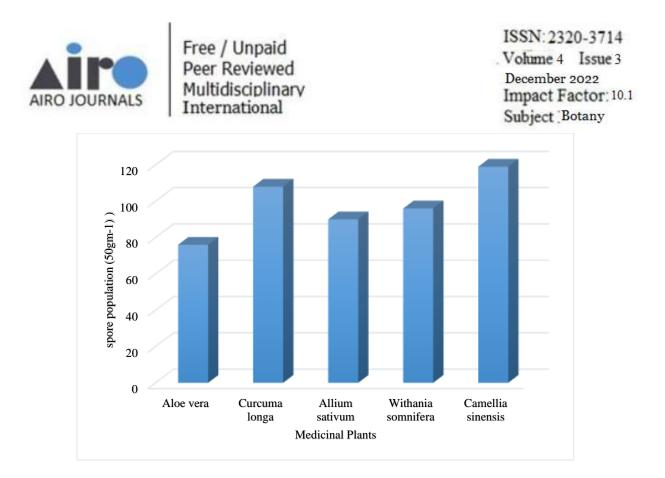


Figure 2: Arbuscular mycorrhizal (AM) spore population (50gm-1) of medicinal plants

The Arbuscular Mycorrhizal (AM) spore population linked to five distinct medicinal plants is shown in this table [Table 3], which is expressed in spores per 50 grams of soil. Aloe vera exhibits a moderate population of AM spores (76 \pm 0.6), indicating the existence of mycorrhizal connections in its root system. This could potentially aid in the plant's overall growth and intake of nutrients. Curcuma longa has a comparatively higher AM spore count of 108 \pm 0.4, suggesting a significant potential mycorrhizal association that could improve the plant's ability to absorb nutrients and general health. Lahsun, or Allium sativum, has a moderate AM spore population of 90 \pm 0.5, suggesting a significant mycorrhizal presence that may aid plant nutrient uptake and growth. Similar AM spore count of 96 \pm 0.3 is shown by Withania somnifera, also known as ashwagandha, suggesting a strong mycorrhizal connection that may improve nutrient intake and general health. The plant Camellia sinensis, commonly referred to as green tea or chai, has the greatest AM spore count of any plant (119 \pm 0.5). This suggests a strong mycorrhizal connection, which may be essential for the plant's growth and nutrient absorption as well as its potential medical benefits.



ISSN: 2320-3714 Volume 4 Issue 3 December 2022 Impact Factor: 10.1 Subject Botany

5. CONCLUSION

Plant roots are home to mycorrhizal fungi, which have been around for countless years. Despite the fact that their relationships with other soil biota and their part in upgrading plant nourishment have been concentrated on corresponding to the growth of the host plant, little is had some significant awareness of what these interactions mean for soil structure. In normal, undisturbed ecosystems, the coexistence of these species would appear to be significant for plant wellbeing and fruitful growth. Individuals are involving an ever increasing number of therapeutic plants for fundamental medical care, notwithstanding their customary use as home grown prescriptions. In this manner, more restorative plants ought to be developed to keep a consistent stock and satisfy the developing need for them. This can be accomplished by utilizing mycorrhizal fungi to help the efficiency of restorative plants in a practical way. The diversity of rhizospheric soil parasite, which incorporates mycorrhizal fungi, is invaluable for supporting photosynthetic movement since it makes restorative plants ingest phosphorus all the more promptly. The growth of restorative plants is supported by the rhizosphere amylase organism (Glomus sp.), which further develop protection from an assortment of biotic and abiotic conditions. To raise the yield of restorative plants and their optional metabolites to reasonably involve these regular assets as conventional and home grown medication for human government assistance, it is critical to work on the financial and social remaining of the native individuals to work with the assortment of restorative plants and their mycobionts, for example, AM inoculum.

REFERENCE

 Motsara, M. and Roy, R. N. (2008). Guide to laboratory establishment for plant nutrient analysis (Vol 19). Food and Agriculture Organization of the United Nations, Rome. ISBN 978-92-5-105981-4.



- Naher, U. A., Othman, R. and Panhwar, Q. A. (2013). Beneficial effects of mycorrhizal association for crop production in the tropics: A review. International Journal of Agriculture and Biology 15(5), 1021-1028.
- Nasrullah, Sharif, M., Rubina, K. and Burni, T. (2010). Occurrence and distribution of arbuscular mycorrhizal fungi in wheat and maize crops of Malakand division of North West frontier Province. Pakistan Journal of Botany 42(2), 1301-1312.
- Reddy, B. N., Hindumathi, A. and Raghavender, C. R. (2007). Occurrence and systematics of arbuscular mycorrhizal fungi associated with sorghum. Journal of Phytological Research 20(1), 11-22.
- Schwartz, Mark, W, Hoeksema, JasonD, Gehring, Catherine, A, Johnson, Nancy C, Klironomos, John, N, Abbott Lynette, and Pringle, Anne. "The promise and the potential consequences of the global transport of mycorrhizal fungal inoculum." Ecology Letters. 9 (2006): 501-515.
- Sharma, A. and Yadav, M. (2013). Isolation and characterization of vesicular arbuscular mycorrhiza from barley fields of Jaipur district. International Journal of Agricultural Science and Research 3(1), 151-156.
- Sinegani, Sinegani, Ali, Akbar., and Yeganeh, Masomeh, Elyasi. "The occurrence of arbuscular mycorrhizal fungi in soil and root of medicinal plants in Bu-Ali Sina garden in Hamadan, Iran." Biological Journal of Microorganism. 5.20(2017):43-59.
- Smith S.E. and Zhu, Y.G. "Application of arbuscular mycorrhizal fungi: Potentials and challenges." In: Bio-Exploitation of Filamentous Fungi, edited by BP Stephen & KD Hyde, Fungal Diversity Research Series.6 (2001) :291-308.
- 9. Smith, S. E. and Read, D. (2008). Mycorrhizal symbiosis. Academic Press, London, UK.
- Smith, S.E., and Read, D.J., (2008). Mycorrhizal Symbiosis. London, Academic press. 28.
 Srivastava R.B., Kumar, Vimal., Prasad, Chandan., Deka D.C., and Singh, Lokendra.
 "Oroxylum indicum- a medicinal plant of North East India: An overview of its nutritional,



ISSN: 2320-3714 Volume 4 Issue 3 December 2022 Impact Factor: 10.1 Subject Botany

remedial, and prophylactic properties." Journal of Applied Pharmaceutical Science 3.1(2013): 104-112.

- 11. Soka, Georey and Ritchie, Mark, E. "Arbuscular mycorrhizal symbiosis, ecosystem processes and environmental changes in tropical soils." Applied Ecology and Environmental Research.13.1 (2014):229-245.
- Trindade, A. V., Siqueira, J. O. and Stürmer, S. L. (2006). Arbuscular mycorrhizal fungi in papaya plantations of Espírito Santo and Bahia, Brazil. Brazilian Journal of Microbiology 37(3), 283-289.
- Van der Heijden, M. G. A., Bargett, R. D. and Van Straalen, N. M. (2008). The unseen majority: Soil microbes as drivers of plant diversity and productivity in terrestrial ecosystems. Ecology Letters 11(3), 296-310.
- Vigo, C., Norman, J. R. and Hooker, J. E. (2000). Biocontrol of the pathogen Phytophthora parasitica by arbuscular mycorrhizal fungi is a consequence of effects on infection loci. Plant Pathology 49(4), 509- 514.
- 15. Zhao, Z. W., Xia, Y. M., Qin, X. Z., Li, X. W., Cheng, L. Z., Sha, T. and Wang, G. H. (2001). Arbuscular mycorrhizal status of plants and the spore density of arbuscular mycorrhizal fungi in the tropical rain forest of Xishuangbanna, southwest China. Mycorrhiza 11(3), 159-162.

Author's Declaration

I as an author of the above research paper/article, hereby, declare that the content of this paper is prepared by me and if any person having copyright issue or patentor anything otherwise related to the content, I shall always be legally responsible for any issue. For the reason of invisibility of my research paper on the website/amendments/updates, I have resubmitted my paper for publication on the same date. If any data or information given by me is not correct, I shall always be legally responsible. With my whole responsibility legally and formally I have intimated the publisher (Publisher) that my paper has been checked by my



ISSN: 2320-3714 Volume 4 Issue 3 December 2022 Impact Factor: 10.1 Subject Botany

guide(if any) or expert to make it sure that paper is technically right and there is no unaccepted plagiarism and hentriacontanes genuinely mine. If any issue arises related to Plagiarism /Guide Name /Educational Qualification /Designation /Address of my university/college /institution/Structure or Formatting/ Resubmission / Submission /Copyright /Patent/Submission for any higher degree or Job/Primary Data/Secondary Data Issues. I will be solely/entirely responsible for any legal issues. I have been informed that the most of the data from the website is invisible or shuffled or vanished from the data base due to some technical fault or hacking and therefore the process of resubmissions there for the scholars/students who finds trouble in getting their paper on the website. At the time of resubmission of my paper I take all the legal and formal responsibilities, If I hide or do not submit the copy of my original documents (Aadhar/Driving License/Any Identity Proof and Photo) in spite of demand from the publisher then my paper may be rejected or removed from the website anytime and may not be consider for verification. I accept the fact that as the content of this paper and the resubmission legal responsibilities and reasons are only mine then the Publisher (Airo International Journal/Airo National Research Journal) is never responsible. I also declare that if publisher finds any complication or error or anything hidden or implemented otherwise, my paper maybe removed from the website or the watermark of remark/actuality maybe mentioned on my paper. Even if anything is found illegal publisher may also take legal

Pokala Subbarami Reddy Dr. Krishan Pal