

ISSN: 2320-3714 Volume: 4 Issue: 3 December 2022 Impact Factor: 10.2 Subject: Chemistry

GREEN CHEMISTRY AND SUSTAINABLE DEVELOPMENT: CHEMICAL FOOTPRINT ANALYSIS METHODS

Sukhvinder Pal Research Scholar Chemistry Dr. Praveen Kumar (Professor) Glocal School of Science

DECLARATION: I AS AN AUTHOR OF THIS PAPER / ARTICLE, HEREBY DECLARE THAT THE PAPER SUBMITTED BY ME FOR PUBLICATION IN THE JOURNALIS COMPLETELY MY OWN GENUINE PAPER. IF ANY ISSUE REGARDING COPYRIGHT/PATENT/OTHER REAL AUTHOR ARISES, THE PUBLISHER WILL NOT BELEGALLY RESPONSIBLE. IF ANY OF SUCH MATTERS OCCUR PUBLISHER MAY REMOVE MY CONTENT FROM THE JOURNAL WEBSITE. FOR THE REASON OF CONTENT AMENDMENT/OR ANY TECHNICAL ISSUE WITH NO VISIBILITYON WEBSITE/UPDATES, IHAVE RESUBMITTED THIS PAPER FOR THE PUBLICATION. FOR ANY PUBLICATION MATTERS OR ANY INFORMATION INTENTIONALLY HIDDEN BY ME OR OTHERWISE, ISHALLBELEGALLY RESPONSIBLE. (COMPLETE DECLARATION OF THE AUTHOR AT THE LAST PAGE OF THIS PAPER/ARTICLE

ABSTRACT

This paper inspects the essential thoughts of "green science," which is an indispensable way to deal with creating substance cycles and merchandise that limit or totally get rid of the requirement for harmful, noxious, risky, and bioaccumulative materials. Tending to corrosive downpour, environmental change, and an Earth-wide temperature boost requires the utilization of green science, an experimentally grounded way to deal with natural protection. Green science gives an essential instrument to forestalling contamination, which upgrades selectivity, productivity, and lessens squander creation. Perceiving the requirement for continuous financial and cultural headway to satisfy the requests of a growing worldwide populace, the setting of practical improvement is underlined. To guarantee that ongoing advancements don't endanger the limit of people in the future to meet their own prerequisites, the review features the meaning of gaining such headway reasonable over the course of time. The estimation of weighty metal focuses, including those of uncommon earth components, is shown with specific cases in the paper's last area. There is conversation of a few methods for doling out a metal's conceivable wellbeing hazard to people. The megacity scale request estimates snow pollution to assess momentary occasional emanations of weighty metals and uncommon earth components, and it utilizes the Water Defilement List (WCI) to evaluate the impacts of weighty metals on minor water bodies. The paper's subsequent area centers around procedures for diminishing mercury openness at the



ISSN: 2320-3714 Volume: 4 Issue: 3 December 2022 Impact Factor: 10.2 Subject: Chemistry

territorial level. Utilizing the model, the current degrees of mercury in regular soils, freshwaters, and climatic air are assessed.

Keywords: Sustainable Growth with Green Chemistry, Examining the Chemical Footprint, Assessment of Environmental Impacts, Durable Chemicals.

1 INTRODUCTION

Lower chemical influence on environmental components is a prerequisite for achieving the Sustainable Development Goals. Targets include lowering the amount of untreated wastewater, decreasing the release of hazardous chemicals and materials, eradicating dumping, expanding recycling and safe reuse internationally, and significantly lowering contamination levels in water.

A proactive approach to creating chemical processes and products that minimize or completely do away with human usage of dangerous, poisonous, and bio accumulative chemicals is known as "green chemistry." It entails designing chemicals that are safer for the environment and for human health in the future. With the help of bio-geo-chemical cycles, humans may efficiently utilize resources on Earth, improving human well-being and attaining sustainable development. This method helps scientists and researchers build such a planet.

The need to diminish the impacts of synthetic substances on ecological parts is emphatically attached to the Manageable Improvement Objectives. Targets incorporate, yet are not restricted to, bringing down pollution levels, getting rid of unloading, and limiting the arrival of hazardous substances and materials into the water. What's more, how much untreated wastewater should be sliced down the middle, and reusing and safe reuse should be fundamentally expanded around the world. The protection and rebuilding of environments related to water, like wetlands, streams, springs, lakes, mountains, and timberlands, is likewise fundamentally important. The targets feature the meaning of practical networks and urban communities, requiring a diminishing in the negative per-capita natural effect of urban communities. It is likewise important to ensure the conservation, reclamation, and manageable utilization of inland and earthly freshwater environments, as well as the advantages they give.

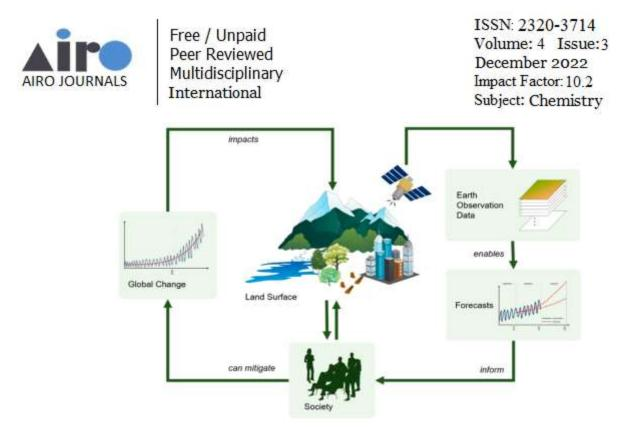


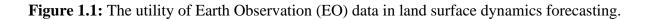
ISSN: 2320-3714 Volume: 4 Issue: 3 December 2022 Impact Factor: 10.2 Subject: Chemistry

There may be catastrophic repercussions for humanity from some pollutants, especially nitrogen compounds, whose effects have already surpassed evidence-based planetary bounds. Limiting the amount of chemicals produced by humans in the environment is not feasible, but limiting the release of the most dangerous ones will help mitigate their effects on the biosphere. Estimating the impact is extremely urgent and requires quick attention.

1.1 The Parameters Of Sustainability And Green Chemistry

The Board on Supportable Improvement expressed that indicating what ought to be maintained, by whom, and for how long is one of the keys to economical turn of events. The fleeting thought is presented in Figure 1.1. It is obvious that as a general public we come up short on information and ability to coordinate such a mission. Nobody recommends, no doubt, endeavoring to keep up with supportable improvement across time spans pertinent to ice ages, major mainland float, or the existence of the planet. Individual plant and creature species to the side, there aren't any convincing reasons set up at the short finish of the time scale proposing that supportability will be lost in the following ten or so years. While it may not be difficult to contend for a thousand years or half-thousand years concentrate, none of our social or political designs capability on anything looking like those time scales. Thus, the Board on Supportable Advancement's proposal to hold back nothing ages seems to be the best strategy.





Numerous factors related to global change affect the surface of the Earth. Using remote sensing satellites that produce time series of geographic EO datasets, these dynamics—which have a direct impact on people's livelihoods—can be seen. They facilitate predictions and can provide insightful information about processes occurring on the surface of the Earth. When it comes to taking action to lessen the effects of global change on the land surface, planners, policymakers, and the general public can all benefit from accurate forecasts. Modified versions of certain symbols are provided by the University of Maryland Center for Environmental Science's Integration and Application Network.

1.2 Goals for green and sustainable chemistry and guiding principles

Through chemical innovations that meet wider development goals and enable desired functions for chemicals, materials, products, and industrial processes without endangering human health or the environment, green and sustainable chemistry can become a reality.

This context encompasses innovation in the sciences of chemical engineering as well as chemistry. To help move chemistry innovations toward green and sustainable chemistry, the following goals



ISSN: 2320-3714 Volume: 4 Issue: 3 December 2022 Impact Factor: 10.2 Subject: Chemistry

and guiding principles are provided to chemists, chemical engineers, managers in the public and private sectors, policy makers, and other stakeholders. They include everything from meeting societal demands to designing molecules using the concepts of green chemistry. Despite being unique, there are overlaps between the objectives because of the several but unique access points. Chemistry innovations should ideally take into account and be compatible with each of the ten objectives, albeit this may not always be feasible in real-world applications.

- (1) **Reducing the risk of chemicals:** Chemical dangers can be reduced by designing materials, products, and production processes with compounds that have little to no risk of hazard (also known as "benign by design"). For chemists, chemical engineers, and product designers involved in innovative chemistry and chemical engineering, the goal is pertinent. It promotes the creation and application of chemical molecules (or groups of molecules) with reduced (or nonexistent) potential for hazards in order to create safe and sustainable materials, as well as environmentally friendly goods and chemical-using manufacturing methods.
- (2) Preventing unfortunate substitutions: Provide safe substitutes for dangerous compounds without causing unfavorable trade-offs. The goal is pertinent to chemists and product designers, and it promotes the use of chemistry to create substitutes for substances (or sets of substances) that pose serious risks to the environment and public health. These substitutes must neither harm the environment or human health, nor should they undermine other more general goals of development (such reducing climate change). They might be viewed as "regrettable" otherwise. Providing the necessary functions without utilizing any dangerous substances is another alternative.
- (3) Using sustainable feedstocks: Achieving positive trade-offs without sacrificing sustainability in the sourcing of resources and feedstocks. The goal is pertinent to chemical industry supply chain managers as well as chemists. The promotion of renewable resource utilization as a feedstock for the chemical industry is aimed at ensuring that the production and utilization of bio-based feedstocks align with wider sustainability standards. A few pertinent factors to take into account are substituting agricultural land for growing food, growing agriculture at the expense of forests, and more general land use issues.



ISSN: 2320-3714 Volume: 4 Issue: 3 December 2022 Impact Factor: 10.2 Subject: Chemistry

- (4) Promoting production sustainability: Enhance resource efficiency, pollution avoidance, and waste reduction in industrial processes by utilizing innovative green and sustainable chemistry. For chemists and chemical and industrial engineers working on improving industrial production processes using chemistry and chemical engineering, the goal is pertinent. It promotes the reuse and recycling of chemicals and materials during production processes, reduces industrial waste, and boosts resource efficiency through chemistry innovation.
- (5) **Product sustainability is being advanced:** Develop sustainable products with little to no chemical hazard potential by utilizing innovations in green and sustainable chemistry. For brand managers, product designers, chemists, and chemical engineers involved in the creation of products, the goal is pertinent. Chemistry advances are encouraged to be employed in the design and production of sustainable products that are safe, long-lasting (i.e., they may be repaired or reused within a circular economy), and non-toxic.

2 LITERATURE REVIEW

Perathoner, S., and G. Centi: In order to achieve sustainable chemical manufacturing without the use of fossil fuels, this Green Chemistry article assesses the current situation and points out any shortcomings. It probably gives us some understanding of the difficulties, developments, and possible approaches in the field of environmentally friendly chemical production.

As of, Dobbelaar, Richter, and E (2022). An outline of young chemists' hopes for the chemical industry's sustainable growth is provided in this paper, which was published in Pure and Applied Chemistry. The ideas and perspectives of burgeoning professionals are likely captured, providing insight on the industry's future course.

Ulusoy, S., Ulusoy, H. I., Locatelli, M., Kabir, A., Perrucci, M., & Ali, I. (2023): The present state of green profile tools is examined in this Advances in Sample Preparation paper, along with some thoughts for the future. It probably investigates approaches and instruments for evaluating how chemical processes affect the environment and may perhaps make suggestions for enhancements.



ISSN: 2320-3714 Volume: 4 Issue: 3 December 2022 Impact Factor: 10.2 Subject: Chemistry

Viveros, T. (2018): Originally published in the Journal of Cleaner Production, this paper offers fresh insights on sustainable and green engineering and chemistry. Presumably, it offers creative ideas and encompasses a variety of strategies for managing and transforming the chemical industry, as well as sustainable resource and energy usage.

Miranda, R., Cortés, J. F., and Martínez, J. (2022)The green chemistry metrics covered in this Processes article appraise and quantify the sustainability and environmental impact of chemical processes through a discussion of different indicators. I believe it provides a thorough analysis of the measures used in the field and their applicability

Peres, C., Loubet, P., Raccary, B., and Sonnemann, G. (2022): This study, which was published in Trends in Analytical Chemistry, focuses on assessing how analytical chemistry procedures affect the environment. By providing a life cycle approach for evaluating the environmental impact of analytical procedures and providing a critical analysis of current methodologies, it probably promotes more environmentally friendly analytical practices.

Heldon, R. A., Bode, M. L., and Akakios, S. G. (2022) This paper explores green chemistry measures, with a particular emphasis on waste minimization, in Current Opinion in Green and Sustainable Chemistry. The study presumably delves into crucial metrics and approaches to minimize waste in chemical reactions, offering significant perspectives on environmentally conscious methods employed in the chemical sector.

3 RESEARCH METHODOLOGY

As the primary focal point of this examination, we took a gander at techniques for deciding what weighty metals mean for the state of small water bodies. Metropolitan environments generally comprise of little waterways, and the populace's personal satisfaction is firmly influenced by the condition of these waterways. It isn't the objective of the Uttar Pradesh stream checking framework as of now set up to recognize the most perilous blends. Consequently, the area of the waterway where the most grounded release of poisons happens can't be distinguished utilizing the ebb and flow approach. Using calculated systems, we have had the option to distinguish the most elevated



ISSN: 2320-3714 Volume: 4 Issue: 3 December 2022 Impact Factor: 10.2 Subject: Chemistry

need impurities as well as the most hazardous segments of the stream, to which unique consideration ought to be paid while creating programs for the restoration of water bodies. The Gomti Waterway in Uttar Pradesh filled in as a proving ground for the proposed suggestions. The Gomti Waterway traverses around 960 km, with a watershed area of about 300 km[^]. The waterway stays in its unique course, which is one of its remarkable attributes. The encompassing locales were incorporated to the rundown of especially safeguarded regular stores known as the "Gomti Stream." Water tests were gathered at control stations along the Gomti entire length for this review's points. Water defilement is assessed utilizing an assortment of lists that take into consideration the thought of numerous toxins. An added substance pointer, the complex hydro compound water defilement file (WCI) is equivalent to the mean worth of the general centralizations of the picked n parts:

$$WCI = \frac{1}{N} \times \sum_{i=1}^{n} \frac{C_i}{MAC_i}$$

As per, every one of us realized weighty metal focus values for a given water test ought to be utilized to assess the impact of synthetics, and weighty metals specifically, on the nature of the water in that specific water body. In this example, we'll get the WCIh.m. Weighty metal pollution record for water. An appraisal of the impact need of every weighty metal is given by its commitment to this record. Table 1 shows the results. Since the measures of Fe, Mn, Al, and Zn compounds were higher than the recognition level for other weighty metals (Cu, Pb, Co, and Ni) in the examples, the file of weighty metal pollution of water at 10 control stations along the Gomti stream (Table 2) was resolved utilizing these focuses. As indicated by our discoveries, the Gomti's water quality is essentially influenced by weighty metals (Table 2).

Control	Concentration, mg/dm							
Station No								
1	Cu	Zu	Pb	Fe	Со	Ni	Mn	Al
2	< 0.001	0.01	< 0.001	0.29	< 0.01	< 0.01	0.25	0.18

Table1: Content of Heavy Metal in Gomti River



ISSN: 2320-3714 Volume: 4 Issue: 3 December 2022 Impact Factor: 10.2 Subject: Chemistry

3	< 0.001	0.02	< 0.001	0.27	< 0.01	< 0.01	0.26	0.15
4	0.011	0.02	< 0.001	0.26	< 0.01	< 0.01	0.04	0.19
5	< 0.001	0.01	< 0.001	0.12	< 0.01	< 0.01	0.21	0.32
6	< 0.001	0.03	< 0.001	0.10	< 0.01	< 0.01	0.10	0.24
7	< 0.001	0.01	< 0.001	0.13	< 0.01	< 0.01	0.15	0.07
8	< 0.001	0.01	< 0.001	0.16	< 0.01	< 0.01	0.09	0.03

Copper (Cu), zinc (Zn), lead (Pb), iron (Fe), cobalt (Co), nickel (Ni), manganese (Mn), and aluminum (Al) concentration levels (in mg/dm³) for these and other metals are shown in the data table. A control station is indicated by each row, and the concentration of a certain metal is indicated by each column.

Looking closer reveals that each metal's concentrations differ between control stations. The copper concentrations in the studied locations are, for instance, consistently very low, with most of them falling below the detection limit (<0.001 mg/dm³). There are differences in zinc values between sites, ranging from 0.01 to 0.03 mg/dm³.

The levels of lead are continuously below the detection limit (<0.001 mg/dm³), indicating uniformly low quantities of lead. Between 0.10 and 0.29 mg/dm³, the iron concentrations exhibit variability, indicating variations in the iron content among the control stations.

Low quantities of cobalt and nickel have been continuously observed in the studied locations, with concentrations consistently below the detection limit (<0.01 mg/dm³). Varying from 0.04 to 0.26 mg/dm³, manganese concentrations are found.

Varying from 0.03 to 0.32 mg/dm³, aluminum values are likewise variable. The majority of the data points to modest concentrations of these metals throughout the control stations, with differences possibly due to regional causes or influences. If required, the data can be used to guide focused initiatives and help identify possible areas of concern. It also offers vital information for environmental monitoring and assessment.



ISSN: 2320-3714 Volume: 4 Issue: 3 December 2022 Impact Factor: 10.2 Subject: Chemistry

Sampling Point No	WCI	Impact of heavy metals		
1	8.1	Extremely Impressive		
2	8.3	Extremely Amazing		
3	5.4	Solid		
4	8.2	Extremely Impressive		
5	4.3	Solid		
6	7.0	Extremely Impressive		
7	6.3	Extremely Impressive		
8	7.5	Extremely Amazing		

Table2: Index of water contamination in heavy metals

4 DATA ANALYSIS AND EVALUATION

The study of solid airborne particles is crucial for understanding environmental issues since anthropogenic solid airborne particle pollution is a major worldwide concern. When determining the amount of short-term seasonal emissions of different elements into the environment, snow is the best type of atmospheric precipitation. Research was carried out at the natural reserve of the Gomti River. When the snow cover was at its thickest, samples were taken at every depth.

Element	1	2	3	4	5	6	7	8
La	49.348	102.55	12.45	47.822	8.901	2.211	8.667	1.857
Се	36.17	74.330	8.797	33.623	6.017	1.349	5.831	0.790
Pr	54.782	107.845	13.9	54.652	10.250	2.277	9.914	1.5
Nd	45.811	98.285	12.07	47.320	8.682	2.054	8.39	1.145

Table 3: Snow's concentration of rare earth elements



ISSN: 2320-3714 Volume: 4 Issue: 3 December 2022 Impact Factor: 10.2 Subject: Chemistry

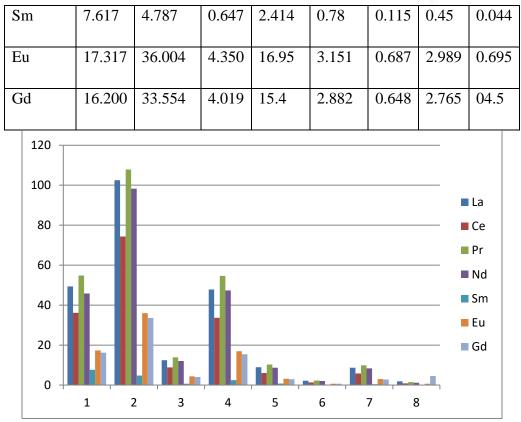


Figure1: Graphical Representation of Snow's concentration of rare earth elements

Seven lanthanide elements—lanthanum (La), cerium (Ce), praseodymium (Pr), neodymium (Nd), samarium (Sm), europium (Eu), and gadolinium (Gd)—have their atomic abundance values listed in the data table. The atomic percent values are presented below, and they are measured for eight distinct factors (numbered 1 through 8) that represent the elemental composition of the sample or situation in question.

The atomic percentages for each element vary significantly across the parameters, as can be seen by closely examining the data. Most notably, there are notable variations in praseodymium (Pr), with a maximum of 54.782% in parameter 1 and a minimum of 1.5% in step 8. With atomic percentages ranging from 49.348% in parameter 1 to 1.857% in parameter 8, lanthanum (La) exhibits a similar pattern. The aforementioned fluctuations indicate that the concentration of these elements in the sample is subject to the particular conditions or factors denoted by each parameter.



ISSN: 2320-3714 Volume: 4 Issue: 3 December 2022 Impact Factor: 10.2 Subject: Chemistry

On the other hand, all parameters show that samarium (Sm) has consistently lower atomic percentages, suggesting a generally lower total abundance in sample. When samarium values are uniformly lower than those of other elements in the dataset, it may indicate a more stable presence or a lower reactivity.

It is dependent upon the particular context and analytic goals how this data should be interpreted. This information can be used by researchers to identify patterns and trends in the sample's makeup. They could note how various factors affect the relative concentrations of these lanthanides, for example, or determine the circumstances in which a particular element is more abundant. The distribution of these elements and their relative abundances under different circumstances can be inferred from the data. In order to enhance the interpretation, further context or targeted inquiries regarding the characteristics of the sample and the analysis's objectives would be required.

Element	1	2	3	4	5	6	7
V	1307.4	159.01	206.55	220.45	63.15	96.26	12.19
Cr	172.41	94.92	108.32	105.17	10.75	414.33	625.32
Mn	1579.81	693.55	1120.9	1041.5	130.38	64.34	24.28
Fe	5502.4	2412.1	438.19	406.84	145.35	107.84	136.00
Со	51.18	401.24	45.66	30.73	5.23	136.40	13.21
Ni	446.64	121.39	25.48	14.81	19.48	11.35	12.10
Cu	296.75	20.71	33.44	33.82	10.15	124.01	41.13
Zn	1679.61	179.84	11.05	106.96	352.67	45.60	63.81

 Table 4: Metal Concentration in snow

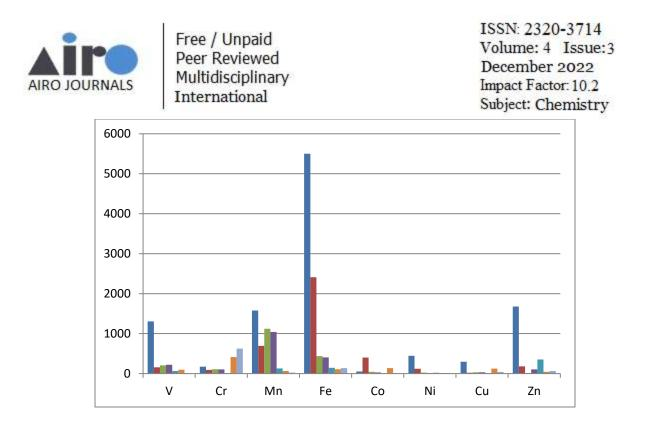


Figure2: Graphical Representation of Metal Concentration in snow

The offered data table lists the elemental composition of seven elements: vanadium (V), chromium (Cr), manganese (Mn), iron (Fe), cobalt (Co), nickel (Ni), and copper (Cu) in various parameters (labeled 1 through 7). Every number in the table, expressed in a specific unit, indicates how much of each ingredient is present in the sample. Distinctive patterns and trends emerge from the data analysis.

There is a noticeable difference in vanadium (V) between the parameters; parameter 1 has the maximum abundance (1307.4), while the other parameters have much lower values. With the largest abundances in parameters 6 (414.33) and 7 (625.32), chromium (Cr) shows a heterogeneous distribution. A comparable pattern can be seen with manganese (Mn), where parameter 1 (1579.81) has the highest concentration and the other parameters show decreasing values. In all parameters, iron (Fe) has the highest values and is the dominant component. In parameter 1, it peaks at 5502.4.

Parameter 2 (401.24), for cobalt (Co), has a notable peak, whereas the remaining parameters display comparatively modest values. The two metals exhibit variability: Ni peaks in parameter 1 (446.64) and Cu peaks in parameter 2 (296.75). In parameter 1, zinc (Zn) shows a clear peak (1679.61), while in succeeding parameters, the amounts vary.



ISSN: 2320-3714 Volume: 4 Issue: 3 December 2022 Impact Factor: 10.2 Subject: Chemistry

Based on the particular context and analysis goals, this data must be interpreted. In order to analyze the relative abundances of various elements across the parameters or to understand the elemental distribution within a sample, researchers may look for possible correlations or anomalies. An indepth analysis might be aided by more contextual details or targeted inquiries regarding the makeup of the sample.

5 CONCLUSION

The basic ideas of green chemistry are emphasized in this paper's conclusion as an important strategy for creating chemical processes and products that are environmentally sustainable. With the main objective of tackling environmental issues including acid rain, climate change, and global warming, the focus is on reducing or doing away with the usage of poisonous, harmful, and bioaccumulative substances. Green chemistry is a fundamental instrument for pollution prevention, selectivity enhancement, efficiency improvements, waste reduction, and environmental conservation. It also helps conserve the environment.

The study highlights the nature of sustainable development, acknowledging the necessity of ongoing growth in both economics and society to satisfy the demands of an expanding global population. The significance of ensuring that current developments do not impair future generations' capacity to meet their own needs is emphasized by the authors. By highlighting the need to strike a balance between progress and environmental care, this long-term view is consistent with the ideas of sustainable development.

Using particular examples, the final portion of the study explores the measurement of heavy metal concentrations, particularly those of rare earth elements. Several methods for evaluating the possible health concerns linked to metal exposure are included in the debate. The study, which is noteworthy, measures snow contamination to predict short-term seasonal emissions of heavy metals and rare earth elements. This is a megacity-scale investigation. A method for measuring the effect of heavy metals on small water bodies is also discussed: the Water Contamination Index (WCI).



ISSN: 2320-3714 Volume: 4 Issue: 3 December 2022 Impact Factor: 10.2 Subject: Chemistry

Providing estimates of present mercury levels in natural soils, freshwaters, and atmospheric air, the paper's final portion focuses on measures for lowering mercury exposure at the regional level. In summary, the research highlights the significance of environmental stewardship, the long-term health of ecosystems, and a comprehensive and sustainable approach to chemical processes. The results offered encourage the use of ecologically friendly methods into scientific and industrial pursuits, adding to the larger conversation on green chemistry and sustainable development.

REFERENCES

- Amiri, H., Aghbashlo, M., Sharma, M., Gaffey, J., Manning, L., Moosavi Basri, S. M., ... & Tabatabaei, M. (2022). Chitin and chitosan derived from crustacean waste valorization streams can support food systems and the UN Sustainable Development Goals. *Nature food*, *3*(10), 822-828.
- 2. Centi, G., & Perathoner, S. (2022). Status and gaps toward fossil-free sustainable chemical production. *Green Chemistry*, 24(19), 7305-7331.
- Dobbelaar, E., & Richter, J. (2022). An overview of young chemists' expectations towards the sustainable development of the chemical sector. Opinions that matter. Pure and Applied Chemistry, 94(1), 1-14.
- 4. Espinosa, S. A., Bala, A., & Fullana-i-Palmer, P. (2022). Life cycle assessment as a tool for evaluating chemical processes at industrial scale: a review. *Green Chemistry*.
- Guarieiro, L. L., Rezende, M. J., Barbosa, W. T., Rocha, G. O. D., Pereira, P. A. P., Fernandes, D. R., ... & Andrade, J. B. D. (2022). Reaching Circular Economy through Circular Chemistry:



ISSN: 2320-3714 Volume: 4 Issue: 3 December 2022 Impact Factor: 10.2 Subject: Chemistry

The Basis for Sustainable Development. *Journal of the Brazilian Chemical Society*, *33*, 1353-1374.

- 6. Locatelli, M., Kabir, A., Perrucci, M., Ulusoy, S., Ulusoy, H. I., & Ali, I. (2023). Green profile tools: current status and future perspectives. *Advances in Sample Preparation*, 100068.
- López-Lorente, Á. I., Pena-Pereira, F., Pedersen-Bjergaard, S., Zuin, V. G., Ozkan, S. A., & Psillakis, E. (2022). The ten principles of green sample preparation. *TrAC Trends in Analytical Chemistry*, 148, 116530.
- Lozano, F. J., Lozano, R., Freire, P., Jiménez-Gonzalez, C., Sakao, T., Ortiz, M. G., ... & Viveros, T. (2018). New perspectives for green and sustainable chemistry and engineering: Approaches from sustainable resource and energy use, management, and transformation. *Journal of Cleaner Production*, 172, 227-232.
- 9. Martínez, J., Cortés, J. F., & Miranda, R. (2022). Green chemistry metrics, a review. *Processes*, 10(7), 1274.
- Mikolajczyk, A., Zhdan, U., Antoniotti, S., Smolinski, A., Jagiełło, K., Skurski, P., ... & Polanski, J. (2023). Retrosynthesis from transforms to predictive sustainable chemistry and nanotechnology: a brief tutorial review. *Green Chemistry*.
- Paschalidou, K., Salta, K., & Koulougliotis, D. (2022). Exploring the connections between systems thinking and green chemistry in the context of chemistry education: A scoping review. *Sustainable Chemistry and Pharmacy*, 29, 100788.
- 12. Queneau, Y., & Han, B. (2022). Biomass: Renewable carbon resource for chemical and energy industry. *The innovation*, *3*(1).
- Raccary, B., Loubet, P., Peres, C., & Sonnemann, G. (2022). Evaluating the environmental impacts of analytical chemistry methods: From a critical review towards a proposal using a life cycle approach. *TrAC Trends in Analytical Chemistry*, 147, 116525.
- 14. Sheldon, R. A., Bode, M. L., & Akakios, S. G. (2022). Metrics of green chemistry: Waste minimization. *Current Opinion in Green and Sustainable Chemistry*, *33*, 100569.
- 15. Soni, R. A., Rizwan, M. A., & Singh, S. (2022). Opportunities and potential of green chemistry in nanotechnology. *Nanotechnology for Environmental Engineering*, *7*(3), 661-673.



ISSN: 2320-3714 Volume: 4 Issue: 3 December 2022 Impact Factor: 10.2 Subject: Chemistry

- 16. Srivastava, A., Jain, R., & Pati, P. K. (Eds.). (2022). *Myconanotechnology: Green Chemistry for Sustainable Development*. Bentham Science Publishers Pte. Limited.
- Tarasova, N. P., Makarova, A. S., Vinokurov, S. F., Kuznetsov, V. A., & Shlyakhov, P. I. (2018). Green chemistry and sustainable development: approaches to chemical footprint analysis. *Pure and Applied Chemistry*, 90(1), 143-155.
- Khajuria, A., Atienza, V. A., Chavanich, S., Henning, W., Islam, I., Kral, U., ... & Li, J. (2022). Accelerating circular economy solutions to achieve the 2030 agenda for sustainable development goals. Circular Economy, 1(1), 100001.

19. Manahan, S. E. (2022). Environmental chemistry. CRC press.

20. Yilan, G., Cordella, M., & Morone, P. (2022). Evaluating and managing the sustainability of investments in green and sustainable chemistry: An overview of sustainable finance approaches and tools. *Current Opinion in Green and Sustainable Chemistry*, *36*, 100635.

Author's Declaration

I as an author of the above research paper/article, hereby, declare that the content of this paper is prepared by me and if any personhaving copyright issue or patentor anything otherwise related to the content, I shall always be legally responsible for any issue. For the reason of invisibility of my research paper on the website/amendments/updates, I have resubmitted my paper for publication on the same date. If any data or information given by me is not correct I shall always be legally responsible. With my whole responsibility legally and formally I have intimated the publisher (Publisher) that my paper has been checked by my guide (if any) or expert to make it sure that paper is technically right and there is no unaccepted plagiarism and the entire content is genuinely mine. If any issue arise related to Plagiarism/Guide Name / Educational Oualification/ Designation/Address of my university/college/institution/Structure or Formatting/ Resubmission / Submission /Copyright / Patent/Submission for any higher degree or Job/ Primary Data/Secondary Data Issues. I will be solely/entirely responsible for any legal issues. I have been informed that the most of the data from the website is invisible or shuffled or vanished from the data base due to some technical fault or hacking and therefore the process of resubmission is there for the scholars/students who finds trouble in getting their paperon the website. At the time of resubmission of my paper I take all the legal and formal responsibilities, If I hide or do not submitthe copy of my original documents (Aadhar/Driving License/Any Identity Proof and Address Proof and Photo) in spite of demand from the publisher then my paper may be rejected or removed from the website anytime and may not be consider for verification. I accept the fact that as the content of this paper and the resubmission legal responsibilities and reasons are only mine then the Publisher (Airo International Journal/Airo National Research Journal) is never responsible. I also declare that if publisher finds any complication or error or anything hidden or



ISSN: 2320-3714 Volume: 4 Issue: 3 December 2022 Impact Factor: 10.2 Subject: Chemistry

implemented otherwise, my paper may be removed from the website or the watermark of remark/actuality may be mentioned on my paper. Even if anything is found illegal publisher may also take legal action against me.

Sukhvinder Pal Dr. Praveen Kumar